FÉDÉRATION INTERNATIONALE DE GYMNASTIQUE



2017 – 2020 CODE OF POINTS



Rhythmic Gymnastics

Approved by the FIG Executive Committee updated after the Intercontinental Judges' Course on January 2017

The English version is the official text

CONTENTS

	NERALITIES	
1.	Competitions and programs	
2.	Juries	
3.	Floor area (individual and group exercises)	
4.	Apparatus (individual and group exercises)	
5.	Dress of gymnasts (individual and group)	1(
6.	Discipline	11
7.	Penalties taken by the coordinator judge for individual and group exercises	12
IND	DIVIDUAL EXERCISES - DIFFICULTY (D)	
1.	Difficulty overview	13
2.	Body difficulty (BD)	13
3.	Fundamental and non-fundamental apparatus technical groups	
4.	Dance Steps Combination (S)	23
5.	Dynamic Elements with Rotation (R)	24
6.	Apparatus difficulty (AD)	27
7.	Difficulty score (D)	30
8.	Jumps/ leaps	31
9.	Balances	37
10.	Rotations	45
IND	DIVIDUAL EXERCISES - EXECUTION (E)	
1.	Evaluation by the Execution Jury	51
2.	Execution (E) Score	51 51
3.	E- Panel	
4.	Artistic components	51
5.	Artistic Faults	54
6.	Technical Faults	
CD	OUP EXERCISES - GENERALITES	
1.		F.C
2.	Number of gymnasts Entry	50
۷.	Litty	
GR	OUP EXERCISES - DIFFICULTY (D)	
1.	Difficulty overview	59
2.	Difficulty without and with exchange: BD and ED	6(
3.	Fundamental and non-fundamental apparatus technical groups	62
4.	Dance Steps Combination (S)	63
5.	Dynamic Elements with Rotation	64
6.		65
7.	Difficulty score (D)	
GR	OUP EXERCISES - EXECUTION (E)	
1.	Evaluation by the Execution Jury	68
2.	Execution (E) Score 10.00 points	
3.	Evaluation by E- Panel	68
4.	Artistic Component	
т . 5.	Artistic Component Artistic Faults	71
6.	Technical Faults	73
<u>AN</u> I	<u>NEX</u>	
1	Apparatus program, Capiar, Junior	
1.	Apparatus program: Senior, Junior	
2.	Technical Program for Junior Individual Exercises	/8
3.	Technical Program for Junior Group	80

GENERALITIES

Norms Applicable to Individual and Group Exercises

1. COMPETITIONS AND PROGRAMS

1.1. OFFICIAL CHAMPIONSHIPS OF RHYTHMIC GYMNASTICS AND COMPETITIONS PROGRAMS

There are two competitions in the Rhythmic Gymnastics program: the Individual Competitions and the Group Exercises Competitions.

Individual Competitions:

- Qualification Competition with Team ranking
- ➤ All-Around qualification Competition 4 Apparatus:
- All around Apparatus Finals 4 Apparatus:

Group Exercises competitions:

- Group All Around Qualification 2 Exercises (5 / 3+2)
- Group All Around Finals (5 / 3+2)

The FIG Apparatus Program for the current year determines the apparatus required for each exercise (See Annex)

For more details concerning FIG official competitions refer to the Technical Regulations (Sec.1 and Sec.3).

1.2. PROGRAM FOR INDIVIDUAL GYMNASTS

1.2.1. The program for Senior and Junior individual gymnasts usually consists of 4 exercises (see the FIG Apparatus Program for Seniors and Juniors in Annex)

Rope (except Individual Seniors)

Hoop

Ball

Clubs

Ribbon

1.2.2. The length of each exercise is from 1'15" to 1'30"

1.3. PROGRAM FOR GROUPS

1.3.1. The General Program for Senior Groups consists of 2 exercises (see the FIG Apparatus Program for Senior Groups in Annex):

Exercise with one type of apparatus (5)

Exercise with two types of apparatus (3+2)

- 1.3.2. The Program for Junior Groups usually consists of 2 exercises, each with a single type of apparatus (see the FIG Apparatus Program for Junior Groups in Annex)
- 1.3.3. The length of each Groups exercise for Senior and Junior is 2'15" to 2'30."

1.4. TIMING

The stopwatch will start as soon as the gymnast or the first gymnast in the group begins to move (a short musical introduction not longer than 4 seconds without movement is tolerated) and will be stopped as soon as the gymnast or the last gymnast in the group is totally motionless

- Penalty by the Coordinator Judge: 0.05 point for each additional or missing second
- **Penalty** by the Artistic Judge: 0.30 point for musical introduction without movement longer than 4 seconds.

1.5. **MUSIC**

- 1.5.1. A sound signal may start before the music.
- 1.5.2. All the exercises have to be performed in their totality with a musical accompaniment. Short and voluntary stops, motivated by the composition, may be tolerated.
- 1.5.3. The music must be unified and complete (modification of already existing musical arrangement is allowed). A disconnected juxtaposition of various musical fragments is not allowed.
- 1.5.4. Non typical music of Rhythmic gymnastics character is totally forbidden (ex:: sirens, car engines, etc.)
 - Penalty by the Coordinator Judge: 0.50 point for music not conforming to regulations.
- 1.5.5. The music can be interpreted by one or several instruments, **including the voice used as an instrument.** All instruments are authorized provided that they express music with the characteristics necessary to accompany an RG exercise: clear and well-defined in its structure.
- 1.5.6. Musical accompaniment of voice with words may be used for one Group exercise and two Individual exercises in respect to ethics.
 - Each National Federation must declare which exercise(s) uses a musical accompaniment of voice with words on the **Music Release Form** submitted for all registrations made through the FIG online system. The Technical Delegate(s) will review the Music Release Forms.
 - Penalty by the Coordinator Judge (D1): 1.00 point for each exercise over the limit.
- 1.5.7. A gymnast/Group may repeat an exercise only in the case of a "force major" fault from the organizing country and approved by Superior Jury (example: electricity shut down, sound system error, etc.).
- 1.5.7.1. In case the incorrect music is played, it is the responsibility of the gymnast/group to stop the exercise as soon as the gymnast/group realizes the music is incorrect; she/they will exit the competition floor and will re-enter and re-start the routine with her/their own music when called to the competition floor.
- 1.5.7.2. A protest after the completion of the routine will not be accepted.
- 1.5.8 Each piece of music must be recorded on a single, high-quality CD or uploaded on the internet according to the Directives and Work Plan of the official championships and FIG competitions. If the LOC requests the music uploaded, the participating nations retain the right to use a CD for competition.

The following information must be written on each CD:

- Name of the gymnast
- Country (the 3 capital letters used by the FIG to designate the gymnast's country)
- Apparatus symbol
- Name(s) of the composer(s) and of the music
- Length of music

2. JURIES

2.1. JURY COMPOSITION - Official Championships and Other Competitions

2.1.1. Superior Jury

(Refer to Technical Regulations Sect.1 and Sect.3)

2.1.2. Judges' Panels for Individual and Group

For official FIG Competitions, World Championships and Olympic Games, each Jury (Individual and Groups) will consist of 2 groups of judges: **D**- Panel (*Difficulty*), and **E**- Panel (*Execution*).

The Difficulty and Execution Judges are drawn and appointed by the FIG Technical Committee in accordance with the current FIG Technical Regulations and Judges' Rules.

Reference Judges for official FIG Championships: Execution (Technical Faults): 2 judges will sit separately and independently evaluate technical faults and enter deductions separately.

2.1.2.1. Composition of the Panels

Difficulty Judges` Panel (D) for Individual and Group: 4 judges, divided into 2 subgroups

- The first (**D**) subgroup 2 judges (**D1 and D2**)
- The second (**D**) subgroup 2 judges (**D3 and D4**)

Execution Judges` Panel (E) for Individual and Group: 6 judges, divided into 2 subgroups

- The first (E) subgroup -2 judges (E1, E2): Evaluate Artistic faults
- The second (E) subgroup 4 judges (E3, E4, E5, E6): Evaluate Technical faults

Modifications to the Judges' Panels are possible for other international competitions and for national and local competitions (4 Difficulty Judges and 4 Execution Judges).

2.1.2.2. Functions of the D- Panel

- a) The first subgroup of D- Panel Judges (D1 and D2) records the content of the exercise in symbol notation
 - For Individual: evaluates the number and technical value of Body Difficulties (BD), number and value of Dance Steps Combinations (S) and the number of specific Fundamental apparatus technical groups
 - For Group: evaluates the number and technical value of Body Difficulties (BD), Exchanges (ED), number and value of Dance Steps Combinations (S)

D1 and D2 judges evaluate the entire exercise independently and then jointly determine the partial D–score content (One Single common score). The D1 and D2- judges enter the partial D- score into the computer.

- b) The second subgroup of D- Panel Judges (D3 and D4) records the content of the exercise in symbol notation:
 - For Individual: evaluates the number and technical value of Dynamic elements with Rotation (R) and the number and technical value of the Apparatus Difficulty (AD)
 - For Group: evaluates the number and technical value of Dynamic elements with Rotation (R) and the number and technical value Collaborations (C)

D3 and **D4** judges evaluate the entire exercise independently and then jointly determine the partial D–score content (One Single common score). The D3 and D4- judges enter the partial D- score into the computer.

Brief discussion in each subgroup is allowed if needed; in case of disagreement between the judges, the counsel of the Technical Delegate/Supervisor must be solicited.

- c) The Final D-score will be the sum of the two partial D-scores: 10.00 points maximum.
- d) The D1 judge of the D- Panel Jury is the Coordinator Judge. This judge will apply the penalties for leaving the floor area, timing of the exercises, and all the other penalties indicated in the table of penalties for Coordinator Judge.

The Superior Jury must confirm the penalties given by the Coordinator Judge

Functions of the D- Panel judges after the Competition (for individual and Group):

- If necessary, submit judging records of exercises using symbols, to the apparatus Superior Jury at the end of the competition
- At the request of the President of Superior Jury, provide a complete list of ambiguities and questionable decisions with the number, name of the gymnast, NF and apparatus
- 2.1.2.3. Functions of the E- Panel (for Individual and Group): E- Panel judges must evaluate the faults and apply the corresponding deductions correctly.
 - a) The first (E) subgroup 2 judges (E1, E2) evaluates the Artistic component independently and then jointly determines the Artistic penalties (one single common score). Discussion in subgroup is allowed if needed; in case of disagreement between E1 and E2, the counsel of the Technical Delegate/Supervisor must be solicited.
 - b) The second (E) subgroup 4 judges (E3, E4, E5, E6) evaluates the Technical faults by deduction, determining the total deduction independently and without consulting the other judges (Average of the 2 middle scores)
 - c) Artistic and Technical deductions are entered separately for the final Execution score. The **E-** score deductions will be the sum of the two partial **E-** score deductions.
 - d) **The Final E- Score:** Sum of the Artistic and Technical deductions are subtracted from 10.00 points.

2.1.3. Functions of the Time, Line Judges & Secretaries (for Individual and Group)

The Time and Line Judges are drawn from among the Brevet judges; their function must be recorded in the judges' log book to serve as:

Time judges (1 or 2) are required to:

- Control timing of the duration of the exercise (see 1.2, 1.3)
- Sign and submit the appropriate written record with any violation or deduction and pass it to the Coordinator Judge (**D1**).
- Control time violations and record the exact amount of time over the time limit or less if there is no computer input

Line judges (2) are required to:

- Determine crossing of the boundary of the floor area by the apparatus or one or two feet or by any part of the body or any apparatus leaving the floor area (see 3 and 4)
- Raise a flag for the apparatus or body crossing the boundary
- Raise a flag if the Individual gymnast or Group gymnast changes floor areas or leaves the floor area during the exercise
- Sign and submit the appropriate written record and pass it to the Coordinator Judge (D1).

The line judges must sit at opposite corners and be responsible for the 2 lines and the corner at her right-hand side.

Functions of the Secretaries

The Secretaries need to have knowledge of the Code of Points and a computer; they are usually appointed by the Organizing Committee. Under the supervision of the President of Superior Jury they are responsible for the accuracy of all entries into the computers, adherence to the correct order of the teams and gymnasts, operating the green and red lights, correct flashing of the Final Score.

2.1.4. For any other details concerning the Juries, their structure or functions, see Technical Regulations, Section 1, Reg. 7 and Judges' Rules

2.2. FINAL SCORE CALCULATION

The rules governing the determination of the Final Score are identical for all sessions of competitions (Individual Qualification Competitions with Team ranking, All-Around, Apparatus Finals, General Competitions for Groups, Finals for Groups)

Final Score: 20.00 points

By addition: **D** score of 10.00 points maximum + **E** score of 10.00 points maximum

Final score calculation for Junior gymnasts (Individual and Group): see Annex.

2.3. INQUIRIES on the SCORE (See Technical Regulations, Sect. 1)

2.4. INTERNATIONAL TOURNAMENTS

- 2.4.1. Each judging panel will be assisted by a Coordinator Judge (see 2.1.2.2).
- 2.4.2. A tournament with 50% or more of the judges representing the host organizing country will not count for the judges' evaluation.
- 2.4.3. Judges composition: 4 Difficulty Judges and a minimum 4 Execution Judges.

2.5. JUDGES' MEETING

- Before every official FIG Championships, the Technical Committee will organize a meeting to inform the participating judges about the judging organization
- Before all other championships or tournaments, the Organizing Committee will hold a similar meeting
- All judges are required to attend the judges' meeting, the whole duration of the competition, and the award ceremonies at the end of each competition

For more details concerning Judges and judging of competitions, refer to the Technical Regulations (Sec.1, Reg.7, Sec.3, General Judges' Rules and Specific Judges' Rules).

3. FLOOR AREA (Individual and Group Exercises)

- **3.1.** Floor area 13 x 13 m (**exterior of the line**) is compulsory. The working surface must correspond to FIG standards (see Technical Regulations Sec.1)
- **3.2.** Crossing of the boundary of the floor area by the apparatus or one or two feet, as well as any part of the body touching the ground outside the specified floor area or any apparatus leaving the floor area and returning by itself will be penalized.
 - **Penalty** by the Coordinator Judge: 0.30 point each time for an individual gymnast or for each group gymnast at fault or for the apparatus each time.
 - No Penalty:
 - o if the apparatus leaves the floor area after the end of the exercise and the end of the music
 - o if the apparatus is lost at the end of last movement of the exercise.
 - o if the apparatus passes the boundary of the floor area without touching the ground.
 - o if the apparatus and/or gymnast touches the line.
- **3.3.** Each exercise will have to be performed entirely on the official floor area; if the gymnast finishes the exercise outside the floor area, the penalty will be applied according to 3.2.

4. APPARATUS (Individual and Group Exercises)

4.1. NORMS - CHECKING

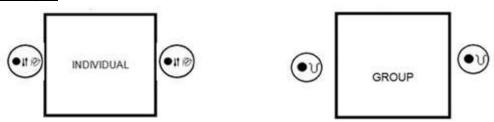
- 4.1.1. Each apparatus used by an Individual gymnast or by each gymnast in the Group must have the manufacturer's logo and "FIG approved logo" in specified places for each apparatus (rope, hoop, ball, clubs, ribbon).
- 4.1.2. Norms and characteristics of each apparatus are specified in the FIG Apparatus Norms.

- 4.1.3. Apparatus used by a Group must all be identical (weight, dimension and shape); only their color may be different.
- 4.1.4. At the request of the Superior Jury, every apparatus can be checked prior to the entrance of the gymnast in the competition hall or at the end of an exercise.
- 4.1.5. For any use of non-conforming apparatus:
 - **Penalty** by the Coordinator Judge: 0.50 point

4.2. APPARATUS PLACEMENT AROUND THE FLOOR AREA – REPLACEMENT APPARATUS

- 4.2.1. Replacement apparatus around the floor area is authorized (according to the apparatus program for Individual and Group each year.
- 4.2.2. The Organizing Committee must place a set of identical apparatus (the complete set of apparatus used by the individuals or group for the competition) along two of the four lines of the floor area (not including the entry and exit point) for the use by any gymnast. For Rope replacement apparatus, the length of the rope should be a minimum 2m.

Example:



- 4.2.3. The gymnast may only use a replacement apparatus which has been placed prior to the start of the exercise.
 - **Penalty** by the Coordinator Judge: 0.50 point for using any apparatus not previously placed.
- 4.2.4. A gymnast may use the maximum number of replacement apparatus placed around the floor area with all applicable penalties (example: two hoops are placed by the Organizing Committee according to the picture above: the gymnast may use both if needed in one exercise).
- 4.2.5. Prior to the start of her exercise, if a gymnast determines her apparatus is unusable (example: knots in the ribbon), she may take a replacement apparatus.
 - **Penalty** by the Coordinator Judge: 0.50 point for excessive delays in routine preparation which delay the competition
- 4.2.6. If the apparatus falls and **leaves** the floor area, the use of a replacement apparatus is allowed:
 - **Penalty** by the Execution (**E**) Judge: 0.70 point for loss of apparatus outside the floor area (regardless of distance)
 - **Penalty** by the Coordinator Judge: 0.30 point for apparatus leaving the floor area.

If the apparatus is unusable (large knot), the use of a replacement apparatus is allowed:

- Penalty by the Execution (E) Judge: 0.70 point for unusable apparatus
- 4.2.7. If the apparatus falls and leaves the floor area and is returned to the gymnast by her coach or another delegation member:
 - **Penalty** by the Coordinator Judge: 0.50 point for unauthorized retrieval

- 4.2.8. If the apparatus falls but **does not leave** the floor area, the use of a replacement apparatus is not authorized:
 - **Penalty** by the Execution (**E**) Judge: 0.70 point for loss of apparatus
 - Penalty by the Coordinator Judge: 0.50 point for unauthorized use of a replacement apparatus

4.3. BROKEN APPARATUS OR APPARATUS CAUGHT IN THE CEILING

- 4.3.1. If the apparatus breaks during an exercise or gets caught in the ceiling, the gymnast or Group will not be authorized to start the exercise over.
- 4.3.2. The gymnast or the Group will not be penalized for the broken apparatus or the apparatus caught in the ceiling but will only be penalized for the consequences of various technical errors.
- 4.3.3. In such a case, the gymnast or the Group may:
 - Stop the exercise
 - Remove the broken apparatus outside the floor area (no penalty) and continue the exercise with a replacement apparatus
- 4.3.4. No gymnast or Group is allowed to continue an exercise with a broken apparatus.
 - If the gymnast or the Group stops the exercise, the exercise is not evaluated.
 - If the gymnast or the Group continues an exercise with a broken apparatus, the exercise will not be evaluated.
- 4.3.5. If the apparatus breaks at the end of the exercise (last movement) and the gymnast or the Group ends the exercise with the broken apparatus or without the apparatus, the penalty is the same as for "loss of apparatus (no contact) at the end of the exercise:"
 - Penalty by the Execution (E) Judge: 0.70 point

5. DRESS OF GYMNASTS (INDIVIDUAL AND GROUP)

5.1. REQUIREMENTS for GYMNASTICS LEOTARDS

- A correct gymnastics leotard must be in non-transparent material; therefore, leotards that have some parts in lace will have to be lined (from the trunk to the chest).
- The neckline of the front and back of the leotard must be no further down than half of the sternum and the lower line of the shoulder blades.
- Leotards may be with or without sleeves, but dance leotards with narrow straps are not allowed.
- The cut of the leotard at the top of the legs must not go beyond the fold of the crotch (maximum); undergarments worn beneath the leotard should not be visible beyond the seams of the leotard itself.
- The leotard must be tight-fitting to enable the judges to evaluate the correct position of every part of the body; however, decorative applications or details are allowed as long as the applications do not jeopardize the safety of the gymnast.
- The leotards of Group gymnasts must be identical (of the same material, style, design and color). However, if the leotard is made of a patterned material, some slight differences due to the cut may be tolerated.

5.1.1. It is allowed to wear:

- Long tights over or under the leotard.
- A full-length one-piece leotard (unitard) provided that it is tight-fitting.
- The length and colors(s) of the fabric covering the legs must be identical on both legs (the "harlequin" look is forbidden), only the style (cut or decorations) may be different.
- A skirt that does not fall further than the pelvic area over the leotard, tights or the unitard.
- The style of the skirt (cut or decorations) is free, but the skirt must always fall back on the hips of the gymnast
- Gymnasts may perform their exercises with bare feet or gymnastics slippers.
- The hair style must be neat and trim and the make-up clear and light.
- 5.1.2. It is not allowed to wear jewellery or piercings which jeopardize the safety of the gymnast.
- 5.1.3. Every leotard will be checked prior to the entrance of the gymnast in the competition hall.

 If the dress of the Individual or Group gymnast does not conform to the regulations, a penalty is applied by the Coordinator Judge:
 - Penalty by the Coordinator Judge 0.30 point for individual gymnast and one time for the Group at fault
- 5.1.4. Missing emblems will be submitted for a penalty by the Coordinator judge.
 - Penalty by the Coordinator Judge 0.30 point if emblem or publicity not conforming to official norms
- 5.1.5. Bandages or support pieces cannot be in colors and must be of skin color.
 - **Penalty** by the Coordinator Judge 0.30 point if this rule is not met.

6. DISCIPLINE

6.1. DISCIPLINE OF THE GYMNASTS

- 6.1.1 Individual gymnasts or Groups should be present in the competition area only once they have been called either by the microphone or by the Coordinator Judge or when the green light is showing.
 - Penalty by the Coordinator Judge: 0.50 point for early presentation (before being called) or late presentation (30 seconds after being called) by the gymnast or by the Group
- 6.1.2. It is forbidden to warm up in the competition hall
 - **Penalty** by the Coordinator Judge 0.50 point if this rule is not met.
- 6.1.3. For the wrong apparatus chosen according to the start order, the exercise will be evaluated at the end of the rotation. The gymnast will be penalized.
 - **Penalty** by the Coordinator Judge: 0.50 point
- 6.1.4. During a Group exercise, the gymnasts are not allowed to communicate verbally with each other
 - **Penalty** by the Coordinator Judge 0.50 point if this rule is not met.
- 6.1.5. Individual gymnasts and Groups must enter the floor area with rapid marching without musical accompaniment and establish the start position immediately
 - Penalty by the Coordinator Judge: 0.50 point if this requirement is not met

6.2. DISCIPLINE OF THE COACHES

- 6.2.1. During the actual performance of the exercise, the coach of the gymnast or Group (or any other member of the delegation) may not communicate with their individual gymnast/s, group gymnasts or the judges in any manner.
 - **Penalty** by the Coordinator Judge: 0.50 point

7. PENALTIES TAKEN BY THE COORDINATOR JUDGE FOR INDIVIDUAL AND GROUP EXERCISES The total of these penalties will be deducted from the Final score

1	For each additional or missing second on the time of the exercise	0.05
2	For music not conforming to regulations	0.50
3	For each additional music with words	1.00
4	For each crossing of the boundary of the floor area by the apparatus or one or two feet	0.30
	or by any part of the body touching the ground outside the specified area or any	
	apparatus leaving the floor area and returning by itself	
5	For any use of non-conforming apparatus (Individual and Group exercises)	0.50
6	For using any apparatus not previously placed	0.50
7	For excessive delays in routine preparation which delay the competition	0.50
8	For unauthorized retrieval of the apparatus	0.50
9	For an unauthorized use of replacement apparatus (original apparatus still in the floor	0.50
	area)	
10	Dress of the Individual and Group gymnast not confirming to the regulations (one time	0.30
	per exercise)	
11	For emblem or publicity not conforming to official norms	0.30
12	Bandages or support pieces not confirming to the regulations	0.30
13	For early or late presentation by the gymnast(s)	0.50
14	For gymnast(s) warming up in the competition hall	0.50
15	For Group gymnasts communicating verbally with each other during the exercise	0.50
16	Entry of the group to the floor area is not confirming to the rules	0.50
17	For coach communication with the gymnast(s) or judges during the exercise	0.50
18	Wrong apparatus chosen according to start order; penalty deducted one time from the	0.50
	final score of the exercise performed in the wrong order	
19	For Group gymnast leaving the Group during the exercise	0.30
20	For "use of a new gymnast" if a gymnast leaves a group for valid reason	0.50

INDIVIDUAL EXERCISES DIFFICULTY (D)

1. DIFFICULTY OVERVIEW

- 1.1. A gymnast must include only elements that she can perform safely and with a high degree of aesthetic and technical proficiency.
- 1.2. An element that is not recognized by the D-jury will receive no value.
- 1.3. Very poorly performed elements will not be recognized by the D-jury and will be deducted by the E-jury.
- 1.4. There are four **Difficulties components**: Body Difficulty (**BD**), Dance Steps Combinations (**S**), Dynamic Elements with Rotation (**R**), and Apparatus Difficulty (**AD**).
- 1.5. The performance order of Difficulties is free; however, the Difficulties should be arranged logically and smoothly with intermediate movements and elements which create a composition with an idea that is more than a series or list of Difficulties.
- 1.6. The Difficulty judges identify and record Difficulties in order of their performance
 - D1, D2 judges: evaluate the number and value of the **BD**, number and value **S** and number of Fundamental Apparatus elements and record them in symbol notation
 - D3, D4 judges: evaluate the number and value of the **R** and number and value **AD** and record them in symbol notation
- 1.7. The Difficulty score is 10.00 point maximum.

1.8. Requirements for Difficulty

Difficulty Components connected with apparatus technical elements	Body Difficulty	Dance Steps Combination	Dynamic Elements with Rotation	Apparatus Difficulty
Symbol	BD Min.3; Max.9	S Min.1	R Min.1	AD Min. 1
Body Difficulty Groups	Jump/Leaps-Min.1 Balances-Min.1 Rotations-Min.1			

2. BODY DIFFICULTY (BD)

2.1. **Definition**

- 2.1.1. **BD** elements are elements from the Difficulty Tables in the Code of Points (\land , T , \diamond).
 - In case there is a difference between the textual description of the Body Difficulty and the drawing in the table of Body Difficulties, the text prevails
 - It is possible for approved New Body Difficulties to be added to these tables following each World Championships.

2.1.2. Body Difficulty Groups:

- Jumps/Leaps ^
- Balances T
- Rotations o

- 2.1.3. It is not possible to perform more than 9 **BD** with a value above 0.10; the 9 highest correctly performed Body Difficulties will be counted.
- 2.1.4. Each **BD** is counted only once; if the **BD** is repeated, the Difficulty is not valid (**no penalty**).
- 2.1.5. It is possible to perform jump/leaps or pivots in series.
 Series: an identical repetition of 2 or more jump/ leaps or pivots; each jump/leap or pivot in the series counts as 1 jump/leap or pivot Difficulty

2.1.6. New Body Difficulties

- Coaches are encouraged to submit new Body Difficulties that have not yet been performed and/ or do not yet appear in the Tables of Body Difficulties.
- New Body Difficulties should be submitted to the FIG RG Technical Committee (TC) by electronic mail or post at any time during the year.
- The new **BD** must be presented no later than 2 months before an official FIG competition.
- The request for evaluation of the element must be accompanied with the descriptive text in English and French with drawings of the element and a DVD or electronic link.
- The new **BD** must be performed during the official podium training before the competition in order for the TC to assign a provisional value to the new Body Difficulty.
- In order to be recognized as a new **BD** in the Code of Points, the element must be successfully performed *without a fault* for the first time at an official FIG competition
 - World Championships
 - Olympic Games
 - o Youth Olympic Games
- The decision will then be communicated as soon as possible in writing to the concerned Federation concerned and the judges at the judges' instruction or judges' briefing before the respective competition.

2.2. Requirements: BD are valid when performed:

- 2.2.1. According to the technical requirements listed in the Table of Difficulties.
- 2.2.2. With a minimum of 1 Fundamental Apparatus Technical element specific to each apparatus and/ or Non-Fundamental Apparatus Technical element.
 - **Note**: If an Apparatus Technical element is performed identically during **BD**, the Difficulty is not valid (**no penalty**).
 - Note: During Fouetté Rotations and Illusion Rotations: one different Fundamental Apparatus
 Technical element or element from the Non-Fundamental Apparatus Technical groups is
 required for every two Fouettés/ Illusions.
- 2.2.3. Without one or more of the following serious technical faults:
 - A major alteration of the basic characteristics specific to each group of Body Difficulties
 - A major technical fault with the apparatus (technical fault of 0.30 or more)

Explanations				
A BD is in connection with a throw or roll on the	if the apparatus is thrown or rolled on the floor at the beginning,			
floor of the apparatus:	during, or towards the end of the Difficulty			
A BD is in connection with a catch of the	if the apparatus is caught at the beginning, during, or towards the			
apparatus	end of the Difficulty			
Note regarding a Series of Jumps:	it is possible to perform the throw of the apparatus on the first			
	leap and catch of the apparatus on the 3 rd Leap. The second			
	Leap which is performed under the flight of the apparatus (without			
	a Technical element of the apparatus) is counted as a Difficulty			

2.2.4. Repetition of the same shape is not valid except in the case of a series (2.1.5)

Explanations			
Same shapes	Elements are considered the same if they are listed in the same box in the Difficulty Table in the		
	Code of Points		
Different shapes	apes Elements are considered <u>different</u> if they are listed in different boxes in the Difficulty Table in the		
	Code of Points, including elements in the same family but in separate boxes		
Note It is possible to perform body waves or pre-acrobatic elements connected to Body Diffict			
order to enhance body expression and amplitude of the movement; these waves			
	elements have no additional value for the Body Difficulty		

2.3. **Evaluation of BD:**

2.3.1. Determined by the body shape presented regardless of the intended shape.

Explanation/Examples				
Intended	Performed	Valid		
Intended	Performed	Valid		

2.3.2. If a **BD** is performed with greater amplitude than mentioned in the Table of difficulties, the **BD** value does not change.

3. FUNDAMENTAL AND NON-FUNDAMENTAL APPARATUS TECHNICAL GROUPS

3.1. **Definition**

- 3.1.1. Every apparatus (⋃, O, ●, Ⅱ, Ø) has 4 Fundamental Apparatus Technical Groups. Each Group is listed in its own box in Table 3.3.
- 3.1.2. Every apparatus (⋃, O, ●, II, Ø) has Non-Fundamental Apparatus Technical Groups. Each Group is listed in its own box in Tables 3.3, 3.4.
- 3.1.3. Fundamental Apparatus Technical Groups may be performed during Body Difficulties, Dance Steps Combinations, Dynamic Elements with Rotation criteria, Apparatus Difficulties or connecting elements.

3.2. **Requirements**

- 3.2.1. A minimum 1 element from each Fundamental Apparatus Technical Group in each exercise.
- 3.2.2. Apparatus Technical elements are not limited but cannot be performed identically during **BD** except during the series of jumps/ leaps and pivots.

Explanations			
Different apparatus elements are performed:	On different planes		
	In different directions		
	On different levels		
	With different amplitude		
	On different parts of the body		
Note: identical apparatus elements performed on to apparatus elements.	wo different body difficulties are not considered "different"		

3.2.3. Identical apparatus elements during **BD** will not be valid (see 2.2.2), except in the case of series: it is possible to repeat identical apparatus handling during a series of jump/ leaps and pivots.

3.3. Summary Tables of Fundamental and Non-Fundamental Technical Groups specific to each apparatus

3.3.1. Rope

Fundamental Apparatus Technical Groups		Non-Fundamental Apparatus Technical Groups		
-	Passing with the whole or part of the body through the open Rope or folded in 2 or more, turning forward, backward, or to the side; also with double rotation of the rope	0	0	 Rotation (min. 1), Rope folded in two (in one or two hands) Rotations (min.3), Rope folded in three or four Free rotation (min. 1) around a part of the body
^	 Passing through the Rope with skips/hops Series (min. 3): Rope turning forward, backward, or to the side. Double rotation of the rope or folded rope (min 1 hop) 		 Rotation (min. 1) of the stretched, open Rope, held by the middle or by the end Mills (Rope open, held by the middle, folded in two or more) See Clubs 3.3.4 	
V	Catch of the Rope with one end in each hand	8	Wrapping or unwrapping around a part of the bodySpirals with the rope folded in two	
2*	 Release and catch of one end of the rope, with or without rotation (ex: echappé) Rotations of the free end of the Rope, Rope held by one end (ex: spirals) 			

Explanations

Note: the rope can be held open, folded in 2, 3 or 4 times (by 1 or 2 hands), but the basic technique is when the unfolded rope is held by two hands at the ends during Jumps/ Leaps and skips/ hops which must be performed in all directions: forward, backward, with turns, etc.

Elements such as wrapping, rebounding and mills movements, as well as the movements with the

folded or knotted Rope, are not typical of this apparatus; therefore, they must not overwhelm the composition.		
Note:	 A minimum of two large segments of the body (example: head+trunk; arms+trunk; trunk+legs, etc.) must pass through. The passing may be: the whole body in and out, or passing in without passing out, or vice versa. 	
Note: Echappé is a movement with 2 actions	 release of one end of the rope catch the end of the rope by the hand or the other part of the body after half-rotation of the rope BD is valid if either release or catch (not both) performed during the BD 	
Note: Spiral has different variations:	 release like "Echappé" followed by multiple (2 or more) spiral rotations of one end of the rope and catch of the end by the hand or another part of the body open and stretched rope held by one end, from the previous movement (movement of open rope, catch, from the floor, etc.) passed into spiral rotations (2 or more) of one end of the rope, catch with hand or the other part of the body. BD is valid if either the release or catch or multiple spiral rotations (2 or more) are performed during the BD 	
Note: Wrapping 🕥	It is possible to "wrap" or "unwrap" during BD; these actions are considered different apparatus handlings	

3.3.2. **Hoop** O

Fundamental Apparatus Technical Groups		Non-Fundamental Apparatus Technical Groups		
-	Passing through the Hoop with the whole or part of the body	Rotation (min.1) around the axis on the floor		
ത്ത	Roll of the Hoop over minimum 2 large body segments			
0	 Rotation (min. 1) of the Hoop around the hand Free rotation (min. 1) of the Hoop around a part of the body 	Roll of the Hoop on the floor		
θ	Rotations of the Hoop around its axis: One free rotation between the fingers One free rotation on the part of the body			

	Explanations				
The Technical movements with Hoop (without and with throw) must be performed in various planes, directions and axes					
Note:	 A minimum of two large segments of the body (example: head+trunk; arms+trunk; trunk+legs, etc.) must pass through. 				
	The passing may be: the whole body in and out, or passing in without passing out, or vice versa.				

3.3.3. **Ball**

Fundamental Apparatus Technical Groups		Non-Fundamental Apparatus Technical Groups		
V	Bounces: Series (min.3) of small bounces (below knee level) One high bounce (knee level and higher) Visible rebound from the floor or a part of the body	8	•	"Flip-over" movement of the Ball Rotations of the hand(s) around the Ball Series (min.3) of assisted small rolls Free rotation(s) of the ball on a part of the body
ത്ത	Roll of the Ball over min. 2 large body segments			
8	Figures eight of the Ball with circle movements of the arm(s)	<u>.0860</u> .	•	Roll of the Ball on the floor Roll of the body on the ball on the floor
\perp	Catch of the Ball with one hand			

Explanations			
Handling of the ball held with 2	hands is not typical for this apparatus; therefore, it must not overwhelm		
the composition.			
The execution of all Technical Groups with Ball supported on the hand is correct only when fingers are joined in a natural manner and the Ball does not touch the forearm.			
Note: V	The action of bounce or the catch of bounce must take place during BD		
Note:	Must be from a medium or large throw (not from a small throw or thrust).		
Note: COSO	These Rolls may be small, medium or large		

F	undamental Apparatus Technical Groups	Non-Fundamental Apparatus Technical Groups	
×	Mills: at least 4 small circles of the Clubs with time delay and by alternating crossed and uncrossed wrists/ hands each time	0	Series (min.3) of small circles with one Club
+	The asymmetric movements of 2 Clubs	8	 Free rotations of 1 or 2 Clubs on the part of the body Tapping (min.1)
\Leftrightarrow	Small throws of 2 Clubs together simultaneously or alternating with rotation and catch	Small circles of both clubs held in one hand (min.)	
0	Small circles with both Clubs, simultaneously or alternating, one club in each hand (min. 1)	<u>.0000</u>	Rolls of 1 or 2 Clubs on the part of the body or on the floor

Explanations			
The typical technical characterist	The typical technical characteristic is handling both Clubs together: therefore, this technical work should		
	on; any other forms of holding the Clubs – example: by Club's body or		
neck or two clubs joined together	r - must not predominate.		
Tapping, rolling, rotating, rebound	ding, or sliding movements also must not overwhelm the composition		
Note: +	 Must be performed with different movements of each club with shape or amplitude and work planes or direction. Small rotations with time delay or performed in different directions are not considered asymmetric movements because they have the same shape and the same amplitude 		
Note: ↔	In order for a BD to be valid throw and catch required (Clubs- Fundamental element)		

3.3.5. **Ribbon**

Fu	ndamental Apparatus Technical Groups	Non-Fundamental Apparatus Technical Groups		
-	Passing through or over the pattern of the Ribbon		 Rotational movement of the Ribbon stick around the hand Wrapping (unwrapping) 	
3	Spirals (4-5 loops), tight and the same height in the air or on the floor	•	 Movement of the Ribbon around a part of the body created when the stick is held by different parts of the body (hand, neck, knee, elbow) during body movements or Difficulties with rotation (not during "Slow Turn") 	
WW	Snakes (4-5 waves), tight and the same height in the air or on the floor	<u>0</u>	Roll of the Ribbon stick on the part of the body	
2×	"Echappé": rotation of the stick during its flight, small and medium height		"Boomerang": release of the ribbon (the end of the ribbon is held) in the air or on the floor and catch	

Explanations

All elements not specific to the technique of the Ribbon (wrapping (unwrapping), sliding of the stick, thrust/ push) must not overwhelm the composition

Note:



- A throw of the stick in air/floor, the end of the ribbon is held by hand(s) or other part of the body, and push back with or without rebound of the stick from the floor (for the "Boomerang" in air), and catch
- BD is valid if either throw or catch (both actions not required) is performed during the BD
- The ribbon generally must be caught by the end of the stick. However, it is permitted to intentionally catch the Ribbon by its material within a zone of approximately 50 cm. from the attachment, provided that this catch is justified for the next movement or the final pose

	The value of AD given for "Boomerang" is 0.30 one time, regardless of the number of criteria on the release and/or the catch
2*	 BD is valid if either throw or catch (both actions not required) is performed during the BD

3.4. Summary Tables of Non-Fundamental Apparatus Technical Groups Valid For All Apparatus


ω	Apparatus handling (apparatus in motion): Large circles of the apparatus Figure eight (not for Ball) Rebounds (not for Ball) of the apparatus from different parts of the body or from the floor "Thrust"/ push of the apparatus from different parts of the body Sliding of the apparatus on any part of the body Transmission of the apparatus around any part of the body or under the leg(s) Passing over the apparatus with the whole or part of the body
---	---

	Explanations			
Note: Rebound and Thrust/push of the apparatus from different parts of the body	The action of release or of catch (<u>not</u> both release + catch) must take place during BD in order to be valid			

Я	Unstable balance of apparatus on a part of the body
---	---

	Explanations				
Note: Clubs	If one club is held in a position of "unstable balance", and a second club is doing a				
	technical movement, is considered as an "unstable balance".				
	Apparatus held without the help of the hand(s) either:				
Я	1) on a small surface of a body segment				
V	• Exception: The open palm is considered a small surface only during a Rotation on				
	one leg (on releve – Pivot or flat foot – Ex. Penche; Illusion)				
	2) with risk of loss of the apparatus with or without body rotation				
1) Examples					
2) Examples					
Я	Apparatus squeezed in a difficult body-apparatus relationship with risk of loss of the apparatus during body rotation				

	Apparatus "hanging/suspended" (hanging with free suspension of the apparatus in the
Я	air) in a difficult body-apparatus relationship with risk of loss of the apparatus during body rotation
Notes:	The same and different unstable balance position
V	Open or folded in half balanced behind the back or suspended/hanging on a part of the body during BD with rotation are considered different unstable balance positions
Different R	
Same	
•	Different unstable positions for the Ball held on the open hand during a Rotation Difficulty: the arm must be clearly front, side, above, etc. or must visibly change the unstable position from one hand to another during a rotation
Different R	
	Visible change from one hand to another
Same R	During Rotation Difficulties, a Ball held in front in the left hand and later held in front in the right hand is considered the <u>same</u> position.
11	Different unstable positions for one club held by the other on the inner/outer side of the hand during Rotation Difficulty: it is necessary to change the arm position (up, down, side, etc.)
Different R	
Same R	During Rotation Difficulties, the clubs held in an unstable position on the outer or inner side of the hand is considered the <u>same</u> position



\rightarrow	Small throws/ catches		
	Explanations		
Note: →	Small throw must be close to the body		
	Throw <u>or</u> the catch must take place on the BD		
1	Large or medium throw (for 2 Clubs)		
	Explanations		
Note:	Medium throw – one to two heights of the gymnast.		
7.0.0.7	Large throw – more than two heights of the gymnast.		
↓	Catch of the apparatus (for 2 Clubs)		

Note: An apparatus element can only validate one BD even if there are 2 actions of the apparatus element

3.5. Static Apparatus

- 3.5.1. The apparatus must be in motion or in an unstable balance position, not simply held/squeezed for a long time.
- 3.5.2. Static apparatus is apparatus held/squeezed:
 - "Apparatus held" means that the apparatus is held firmly with one or two hands and/ or by one part or more than one part of the body (not in unstable position).
 - Apparatus held "for a long time" means held for more than 4 seconds

4. Dance Steps Combination (S)

4.1. Requirements: Each S must be performed:

4.1.1. With a minimum 1 Fundamental Apparatus Technical elements.

- 4.1.2. With a minimum 1 Technical Apparatus element (fundamental or non-fundamental see 3.3; 3.4) with the non-dominant hand (use of both hands in the apparatus handling). Not required for rope and clubs.
- 4.1.3. With a minimum 8 seconds starting from the first dance movement; all steps must be clear and visible for the full duration.
- 4.1.4. According to the tempo, rhythm, musical character and accents.
- 4.1.5. With a minimum 2 different varieties of movement: modalities, rhythm, directions, or levels
- 4.2. The following are possible during **S**:
 - **BD** with a value of 0.10 point max (example: "cabriole" jump, "passé" balance, etc.).
 - AD if it does not interrupt the continuity of the dance.

They are calculated within the 8 seconds.

- Throws (small, medium, large) if they support the idea of the dance or helps increase amplitude and variety in the movement
- 4.3. It is not possible to perform:
 - R during S
 - Completely on the floor

Explanations Guide for creating Dance Steps Combinations

Continuous, connected dance steps, namely:

- Any classical dance steps
- Any ballroom dance steps
- Any folkloric dance steps
- Any modern dance steps

Logically and smoothly connected without unnecessary stops or prolonged preparatory movements

Variety in the levels, directions, speed and modalities of movement (including the possible passing onto the floor), and <u>not</u> simple movements across the floor (like walking, stepping, running) with apparatus handling.

Created with different rhythmical patterns with the apparatus in motion during the entire combination (different planes /axis, directions and levels)

With partial or complete traveling

- 4.4. Dance Steps Combinations will not be valid in the following cases:
 - Less than 8 seconds of dance
 - Major alteration of the basic technique of the apparatus handling (Faults of 0.30 penalty or more by Execution judges).
 - No relation between the rhythm and character of the music and the body and apparatus movements
 - Without a minimum 2 different varieties of movement: modalities, rhythm, directions, or levels in each Dance Steps Combinations
 - Missing a minimum 1 Fundamental Apparatus Technical elements
 - Missing a minimum 1 Apparatus Technical element with the non-dominant hand
 - The entire combination performed on the floor

- 5. Dynamic Elements with Rotation (R)
- 5.1. Requirements:
- 5.1.1. Basic requirements for **R**: the R will be valid only when all three of the basic requirements (below) are met

Symbol	Base value	Actions	Description of the base	
		Throw of the apparatus	Large or medium throw.	
R	0.20	Min.2 base rotations of the body	 2 base complete rotations of the body performed: 360° each rotation without interruption round any axis With or without passing to the floor With or without change of the axis of body rotation The first base rotation may be performed during the throw or under the flight of the apparatus	
		Catch of the apparatus	Catch at the end of the base rotations or according to the criteria	

- 5.1.2. The base value of **R** can be increased by using additional criteria. Additional criteria may be performed during the throw of the apparatus, during the body rotation under the throw and during catch of the apparatus.
- 5.1.3. **R** value is determined by the number of rotations and executed criteria: if the final rotation is executed after the catch, this rotation and the criteria belonging to this rotation (possibly level and/or axis) are not valid.

Explanations: Catch at the end of the rotations	Valid
7.aa+	Yes (R)
7 a **** \$	No (interruption between 2 base rotations)
Catch after the music	No

- 5.1.4. All **R** must be different, regardless of the number of rotations
- 5.1.5. Each rotation (pre-acrobatic elements, chaîné, etc.) may be performed either isolated or in a series, maximum 1 time. Repetition of any of these rotations (isolated or in a series) in another R is not valid.

5.2. Summary Table of Additional Criteria for R

During the flight of apparatus			
Symbol	Additional Criteria R + 0.10 each time		
R ₃ , R ₄ etc.	Additional rotation of the body around any axis during the flight of the apparatus		
Z	Change of body rotation axis and/or change of level during rotations (axis and level each given only 1 time in each R)		

During throw of apparatus		During catch of apparatus
Symbol	General Criteria For All Apparatus	
	+ 1	0.10 each time
Ø	Outside of visual control	
+	Without the help of the hands	

8	Catch during a rotation
<u>+</u>	Under the leg/ legs

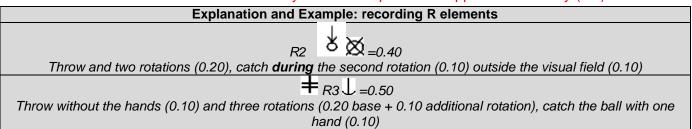
Symbol	Specific Criteria of the throw + 0.10 each time	Symbol	Specific Criteria of the catch + 0.10 each time
-	Passing through the apparatus during throw (\mathbf{U}, \mathbf{O})	 	Passing through the apparatus during catch (\mathbf{U}, \mathbf{O})
	Throw after bounces on the floor/ throw after rolling on the floor		Direct re-throw/ re-bound without any stops – all apparatus
-	Throw of the open and stretched U (held by one end or the middle)	\mathcal{N}	Catch of the Rope with one end in each hand
θ	Throw with rotation around its axis (Hoop O) or rotation in the horizontal plane (Club(s) 1)		Direct catch with rolling of apparatus over the body
7	Throws of 2 Clubs (): simultaneous, asymmetric, "Cascade" (double or triple)*	\rightarrow	Catch of the Ball () with one hand
Ø	Throw on oblique plane O	Ø	Direct catch of the O in rotation
		₩	Mixed catch of \mathcal{U} , \mathbb{I}

Clubs ()

- ➤ **Asymmetric throws** may be performed with one or 2 hands at the same time. The movements of the two clubs during flight must be of different shape or amplitude (one throw higher than the other), and of different plane or direction
- "Cascade" throws (double or triple). Two clubs must be both in the air during the part of cascade throw

*Note: Direct re-throw/ re-bound without any stops () – all apparatus

- ➤ The re-throw/ re-bound is the main part of **R** (part of the initial throw for **R**); in this case, it is necessary to catch the re-throw/ re-bound for **R** to be valid.
- Criteria performed during the re-throw/ re-bound are valid.
- ➤ Criteria during catch of the apparatus after the re-throw/ re-bound is not evaluated as part of R because in most cases, the height of the re-throw/ re-bound is not the same height as the initial throw. The catch of the re-throw may be used as part of an Apparatus Difficulty (AD).



5.3. Choice of body movements in R

5.3.1. Body Difficulties may be used:

With rotation with a value of 0.10 during any phase of R as rotations
 Example: A single "Illusion" forward can be used as an element with body rotation around the horizontal axis. If a gymnast performs 2 or 3 successive "Illusions" during R, she must perform these "Illusions" with 1 step between each rotation.

- With rotation with a value of more than 0.10 (example: Jumps/Leaps and Rotations of 180° and more during the throw and or catch): these rotations count for the number of rotations in R and as BD
- With a **BD** during the throw as long as the 2 base rotations begin immediately after the **BD** without intermediate steps.
- With a **BD** during the catch as long as it is performed according to the definition of **R** (5.1).

Note: a series of 2-3 jumps/ leaps with rotation with throw during the first jump and catch during a second or third jump is not considered **R**.

5.4. **Pre-acrobatic elements**

- 5.4.1. Only the following groups of pre-acrobatic elements are authorized:
 - forward and backward rolls without fixed position and without flight (incorrect technique: penalty by Execution judge)
 - walkovers forward, backward, cartwheels without fixed position and without flight (incorrect technique: penalty by Execution judge)
 - «Chest roll/Fish- flop»: walkover on the floor on one shoulder with passing through the vertical
 of the stretched body



• "Dive Split Leap": leap with trunk bent forward followed directly by one roll is valid for R. Dive Split Leap may be performed for R and AD.

Judges should give credit for the criterion "change of level" \angle for the Dive Split Leap during **R**: "Dive Split Leap" followed directly by another 2 rolls = R3 \angle (**R** with 3 rotations).

- 5.4.2. Walkovers and cartwheels are considered different:
 - forward or backward or sideways
 - with support on one hand or on two hands
 - on the forearms, on the chest or the back
 - · with and without switch of the legs
 - starting and landing positions: on the floor or standing
- 5.4.3. The following elements are authorized but not considered as pre-acrobatic elements:
 - Dorsal support on the shoulders;
 - Side or front splits on the floor, without any stop in the position;
 - Support on one or two hands or on the forearms without any other contact with the floor; without walkover/cartwheels and without stopping in the vertical position.
- 5.4.4. All groups of authorized pre-acrobatic elements and elements not considered as acrobatic may be included in the exercise on the condition that they are performed in passing without stopping in the position except for a short pause in order to catch the apparatus during the element.
- 5.4.5. The same pre-acrobatic element may be used one time in R and one time in **AD**.

6. APPARATUS DIFFICULTY (AD)

6.1. **Definition:**

 A particularly technically difficult synchronization between apparatus and body consisting of a minimum 1 Base + a minimum 2 criteria or 2 Bases+ 1 criteria

-or-

 An interesting or innovative use of the apparatus (not performed on a regular basis as standard apparatus movements for RG) consisting of a minimum 1 Base + a minimum 2 criteria or 2 Bases + 1 criteria

6.1.1. May be performed:

- Isolated
- During BD: the apparatus base will validated the BD
- During S

6.1.2. Each AD must be different

6.2. Requirements

- 6.2.1. Each Individual exercise must have minimum 1 AD.
- 6.2.2. AD elements will be valid when the defined requirements for the Base and Criteria are met.
- 6.2.3. AD elements will not be valid with:
 - · A Base or criteria not performed according to its definition
 - Total loss of balance with Fall
 - Major alteration of the basic technique of the apparatus (technical fault of 0.30 or more)
 - Repetition of Pre-acrobatic elements

6.3. **Value:**

- 6.3.1. Each Base is a Fundamental or Non-Fundamental Apparatus Technical element (3.3, 3.4) and has a value of 0.00. The Base and Criteria must be performed according to the definitions listed in the technical explanations.
- 6.3.2. The Base coordinated with a minimum 2 Criteria listed below (6.4) has a value of 0.30 or 0.40.

Description of Base	
Any Fundamental or Non-Fundamental (except catch from large or medium throw)	0.30
During catch of the apparatus after a medium/large throw	


6.4. Criteria:

Symbol	Criteria
+	Without the help of the hands
X	Outside of visual control
9	with a rotation of (180° and more)
BD	Jump, Balance or Rotation Body Difficulty
\leftarrow	Rope and Hoop turning backward (open or folded)
	Rope - arms crossed during jumps/leaps or skips/hops
/	Under the leg/ legs
*	transmission without the help of the hands with at least 2 different body parts
3→	Performed in series without interruption

Ø	Double (or more) rotation of the apparatus during jumps/leaps or skips/hops
	Position on the floor (also valid with support on the knee)
_ 	Passing through the apparatus during throw or catch
	Throw after bounces on the floor
	Throw after rolling on the floor
	Direct re-throw/ re-bound
-	Throw of the open and stretched ${f U}$ (held by one end or middle of the Rope)
Θ	Throw with rotation around its axis (Hoop) or rotation in the horizontal plane (Club(s))
7	Throws of 2 Clubs (): simultaneous, asymmetric, "Cascade" (double or triple)*
\mathcal{N}	Catch of the Rope with one end in each hand
→	Small/medium asymmetric throw of 2 Clubs
3665	Direct catch with rolling of apparatus over the body
	Catch of the Ball () with one hand
Q	Direct catch of the O in rotation
+	Mixed catch of \mathcal{V} , \mathbb{I}

6.4.1. Explanation and Examples

Symbol	Criteria				
#	Without the help of the hands Apparatus must have an autonomous technical movement which can be initiated: • with an impulse from another part of the body • with an initial impulse from the hand(s), but thereafter the apparatus must be able to have a complete autonomous movement without the hand(s)				
×	Outside of the visual field: Examples				
	W W W W W W W W W W W W W W W W W W W				
٨	With an element with rotation (180° and more) on the vertical, sagittal or frontal axis of the body Examples: Pivot, Chaîné, walkover, Illusion, etc.				
BD	Jump/Leap, Balance or Rotation Difficulty. Example:				
	Large roll of the ball on the back during a split leap 000 (— \otimes) Catch of the hoop directly into a roll on the back during a Balance \downarrow ($\stackrel{\bullet}{\Longrightarrow}$ $\stackrel{\bullet}{\vdash}$)				



6.5. New Original Apparatus Elements: **O

- Coaches are encouraged to submit new Original Apparatus Difficulties elements that have not yet been performed. Original elements have the highest value among **AD** elements **0.50**.
- All Original Apparatus Elements must be submitted to the FIG RG Technical Committee
- The concerned National Federation will be required to submit a video of the Original Apparatus Elements to the FIG (the element by itself and another video of the entire composition in which the element is present during a competition) and the descriptive text in 2 languages (English and French) with drawings of the Element.
- The approved Originality will be valid for the specified apparatus submitted by the concerned gymnast for the duration of the Olympic cycle; it is possible for any gymnast to perform the same element without the value for Originality.
- For an Original Apparatus Element awarded to Collaboration in Group: if the Original element is performed with a small execution fault, the value of the Collaboration is valid but the Originality bonus is not.

7. Difficulty score (D): The **D**-Judges evaluate the Difficulties, apply the partial score and deduct possible penalties, respectively:

7.1. Subgroup 1 (D1 and D2)

Difficulty	Minimum/Maximum	Penalty 0.30					
Body Difficulties, in their performance order	Minimum 3 Maximum 9	Less than 1 Difficulty of each Body Group (, , , , ,): penalty for each missing Difficulty Less than 3 Body Difficulties performed					
	More than 9 BD with a value above 0.10						
If the BD is repeated or the Apparatus Technical element is performed identically during BD, the Difficulty repeated is not valid (no penalty).							
"Slow turn" balance	Max 1	More than 1					
Dance Steps Combinations	Minimum 1	Missing minimum 1					
Fundamental Apparatus Technical elements	Minimum 1 from each group	For each missing element					

7.2. Subgroup 2 (D3 and D4)

Difficulty	Minimum/Maximum	Penalty 0.30
Dynamic Elements with Rotation	Minimum 1	Missing minimum 1
Apparatus Difficulty	Minimum 1	Missing minimum 1

8. JUMPS/ LEAPS

8.1. Generalities

- 8.1.1. All the Difficulties of Jumps/Leaps must have the following basic characteristics:
 - Defined and fixed shape during the flight
 - Height (elevation) of the jumps or leaps sufficient to show the corresponding shape
- 8.1.2. A jump or leap without sufficient height to show the fixed and well-defined shape will not be valid as a Difficulty and will be penalized for Execution.
- 8.1.3. Jumps/Leaps not coordinated **with a minimum of 1** Fundamental Technical element specific to each apparatus and/ or an element from the Non-Fundamental Technical apparatus groups will not be valid as a Jump Difficulty.
- 8.1.4. The repetition of Jump/Leaps with the same shape is not valid except in the case of a series (8.1.5). Same shape: take-off from one or two feet (unless otherwise mentioned in the table), number of rotations during flight
- 8.1.5. A series of Jumps/Leaps consists of 2 or more **successive identical jumps/leaps**, performed with or without an intermediary step (depending on the type of jump). Each Jump in the series counts as one Difficulty (see Table 8.2).
- 8.1.6. The "Dive Split Leap"- Split leap with trunk bent forward, ending directly in a roll- is not considered as a Split Leap Difficulty, but as a pre-acrobatic element.
- 8.1.7. In all Jump Difficulties with ring, the foot or another segment of the leg should be close to the head (closed ring position, touching not required).
- 8.1.8. In all Jump Difficulties with back bend of the trunk, the head must be close to some part of the leg (touching not required)
- 8.1.9. The rotation of the whole body **during the flight** is evaluated after the take-off foot/feet has/have left the floor and before the landing of the foot/feet on the floor.
- 8.1.10. Jumps or Leaps combined with more than one main action (for example, stag leap with ring), takeoff from one or both feet, must be performed in such a way that they create during the flight a single and clearly visible image of a fixed and well-defined shape, rather than 2 different images and shapes (not a kip movement).

8.2. Table Jumps/Leaps Difficulty (^)

Tunes of lumps	Value					
Types of Jumps	0,10	0,20	0,30	0,40	0,50	0,60
1. Tuck Jump	3600 9					
2. «Scissors» with bent legs	3600 %					
3. Jump with streched legs	360°					
4. Passé jump (free leg bent forward or sideways)	360°					
5. Jump with free leg stretched in front horizontal position	180° F					
6. Jump with free leg stretched in a side horizontal position	180° F					
7. Jump with free leg stretched in horizontal position of Arabesque	180° 🕇					
8. Jump with free leg in horizontal position of Attitude	180°Y					
9. «Cabriole» forward		F.7				
10. «Cabriole» sideways						
11. «Cabriole» backwards or with turn (180° or more)	<u> </u>	180° 7				
12. Jump with arch or with turn (180° or more)	((1800				

	0.10	0.20	0.30	0.40	0.50	0.60
13. "Scissors" leaps with switch of legs forward at horizontal; also above horizontal, take-off leg high up, whole foot higher	< ~	higher than head) (whole foot				
than head, or with switch of legs backward (at horizontal), or with ring	> 🖣	A				
14. Pike jump			V A			
15. Cossack, straight leg forward, at horizontal, or with turn (180° or more), or with turn and trunk forward	4	1800	1800			
16. Cossack, straight leg forward, high up, whole foot higher than head, or with turn (180° or more)		4 💆	1800			
17. Cossack, straight leg to the side high up, whole foot higher than head, or with support (Zhukova) and/or with turn (180° or more)		4" \$	180° (Zk)			
18. Ring with one leg, take off with 1 or 2 feet, or with turn (180° or more)	A	180°				
19. Ring with both legs			OF			
20. Split leap, or with ring or with back bend of the trunk, or take-off and landing on the same leg (Zaripova)				(Zr)	4	

	0.10	0.20	0.30	0.40	0.50	0.60
21. Split leap, take-off from 2 feet, or with ring or with back bend of the trunk			→	← Č	7	
22. 2 or more successive split leaps with change of take-off foot					One Difficulty 3 (0.70) One Difficulty	
23. Split leap with turn				1800 -	180°	1800 4
24. Switch split leap (passing with stretched legs)				三太子	<u> </u>	2
25. Switch split leap with (passing with bent leg)			上苏科	< ************************************	3	
26. Side split leap, take- off from 1 foot			—\ <u>*</u>			
27. Side split leap, take- off from 2 feet			小 、	♣) →		
28. Switch side split leap (passing with bent leg), (passing with stretched legs)				一次	2)	
29. Stag leap, take off from 1-2 feet, with ring or with turn, or with back bend of the trunk	-	- 5 180°	180°	180°		

	0.10	0.20	0.30	0.40	0.50	0.60
30. Switch Stag leap (passing with bent or straight leg leg)		,新	455	3 A P		
31. Fouetté (landing on a take-off foot), or with ring with one or both legs		r /	严严			
32. Fouetté split leap, with ring or with back bend of the trunk			Y J-J-	J-A	J. J.	
33. Fouetté stag leap, or with ring or back bend of the trunk		4 % F	7.2	Za		
34. « Revoltade » passing one leg stretched over the other			+			
35. "Entrelacé"			المراجع وما	J.P		
36. " Entrelacé " in split				K 75	ZZ	7. J
37. Turning Stag leap (Jeté en tournant)			<u> </u>	4	a, .	
38. Turning split leap (Jeté en tournant)				• "	0	0
39. Turning whit Switch split leap (Jeté en tournant)	,				-41	• 赫
40. Butterfly (free leg passing through the position close to horizontal, take-off leg passing through horizontal. During the flight, trunk position close to horizontal or below horizontal)					MAX	

8.3. Technical Directives

The following examples of Jump/Leap Difficulties are meant to be a guide for deviations in the shape which are valid and those which are not valid.

Types of Jumps/Base	VALID	NOT VALID: Incorrect Shape
Cossack	or D	
Split leap (180° required)	or Service of the ser	
Split leap with ring	or or	or or
Ring with both legs	ALC: NO PORT OF THE PORT OF TH	
Split leap with back band of the trunk	or or	Valid as split leap
Stag leap		or or

9. BALANCES

9.1. Generalities

- 9.1.1. There are 3 types of Balance Difficulties
 - A. Balances on the foot: relevé or flat foot
 - B. Balances on other parts of the body
 - C. Dynamic Balances

9.1.2. Basic characteristics:

A. Balances on the foot

- a. Executed on the toes (relevé) or flat foot
- b. Defined and clearly fixed shape with a stop position

B. Balances on other parts of the body

- a. Executed on different parts of the body
- b. Defined and clearly fixed shape with a stop position

C. Dynamic Balances

- a. Executed with smooth and continuous movements from one form to another
- b. Clearly defined shape: All relevant parts of the body are in the correct position in the same moment of time
- 9.1.3. All Balance Difficulties must be performed with 1 **Fundamental or Non-Fundamental Apparatus Technical element.** Balances not coordinated **with a minimum of 1** Fundamental Technical element specific to each apparatus and/ or an element from the Non-Fundamental Technical apparatus groups will **not be valid** as a Difficulty.
- 9.1.4. The Technical Apparatus elements (Fundamental or Non-Fundamental) must be counted from the moment the Balance position has been fixed until the time when the position starts to change or at any phase during the evolution of the Dynamic Balance.
- 9.1.5. The support leg whether stretched or bent does not change the value of the Balance Difficulty.
- 9.1.6. In all Balance Difficulties with ring, the foot or another segment of the leg should be close to the head (closed ring position, touching not required).
- 9.1.7. In all Balance Difficulties with back bend of the trunk, the head must be close to some part of the leg (touching not required).
- 9.1.8. In an exercise a gymnast may perform only **one** Difficulty with "Slow Turn" of 180° or more in relevé or on flat foot. Value: 0.10 point for flat foot / 0.20 point for relevé + Difficulty element value.
- 9.1.9. A «slow turn» must be performed only after the initial position of the Difficulty has been fixed, and with no more than a ¼ rotation at every impulse. A rotation that results from a single impulse cancels the value of the Difficulty (the "Slow Turn" is not considered as a body rotation). During the Difficulties with "Slow Turn" the body must not "bounce" (with an up and down movement of the trunk and the shoulders). This incorrect technique cancels the value of the "Slow Turn" (+ execution fault).
- 9.1.10. It is not authorized to perform a "Slow Turn" on the knee, on the arms, or in the "Cossack" position.

- 9.1.11. Repetitions of Balances with the same shape with or without "Slow Turn" are not valid.
- 9.1.12. Fouetté Balance is one Balance Difficulty consisting of a minimum 3 same or different shapes performed in relevé with heel support between each shape, with or without the help of the hands, with a minimum of 1 turn of 90° or 180°. Each Balance shape must be shown with a clear accent (clear position). 1 Fundamental or Non-Fundamental apparatus technical element is required at any phase during this difficulty.
- 9.1.13. It is possible to repeat the same shape within one Fouetté Balance but it is not possible to repeat any of these shapes isolated or in another Fouetté Balance.
- 9.1.14. Balances on the foot may be performed in relevé or on flat foot. For flat foot, the value is reduced by 0.10 and the symbol will include an arrow (ψ).

Examples: in relevé: \overrightarrow{T} =0.30 on flat foot: \overrightarrow{T} = 0.20

- 9.1.15. Dynamic Balances may be performed either in relevé or flat foot without changing the value or the symbol (except Fouette Balance).
- 9.1.16. Balance with change of gymnast's level (support leg bending progressively or/and return to stretch position):
 - It is necessary to maintain vertical position of the trunk and horizontal position of the free leg.
 - The transition from one shape "support leg straight" to another shape "support leg bent" (or/and vice versa) must be slow and obviously gradual, during which the gymnast from the beginning to the end must maintain a relevé position.

9.2. Table of Balances Difficulty (\top)

Types of Balances	Balances on the foot		Value		
	0,10	0,20	0,30	0,40	0,50
Free leg backward, below horizontal, trunk bent backward	а А				
2. Passé front or side (horizontal position) or with bend of the upper back and shoulders					
3. Forward: free leg horizontal (straight or bent), or with the trunk back at the horizontal position		F <u></u>	'T		
		F			
4. With change of gymnast level, support leg bending progressively or/and return to stretch position			FJ F	FVÎ Î	
			下:李伟	文计多节	
5. Split with and without hand support or trunk backward at horizontal or below			₹ ¹	T T	न 🚽 🗚
6. Side: Free leg horizontal or trunk side at horizontal		F) Î	7'		,

	0.10	0.20	0.30	0.40	0.50
7. Split with or without hand support or trunk side at horizontal			P')	7) 7	Fi /
8. Arabesque: free leg horizontal or with trunk forward or backward at horizontal or below split with or without hand		7	7 1	- <u>-</u>	
support			¥.	4 T	
9. Ring with or without hand support or split with horizontal trunk				- Л	4
10. Attitude, also with trunk bent backward				4	
11. Cossack, free leg at horizontal: all directions	7				
12. Cossack, free leg: front or side (foot higher than head), with or without support	アジ	Y			
Balances on other parts of the	ne body				
13. Free leg front (foot higher than head), with or without support	r I	r 🖺			
14. Free leg to the side (foot higher than head),with or without support	r' J	r Î	_		
15. Free leg back split (foot higher than head), with or without support.	Z D	A A			

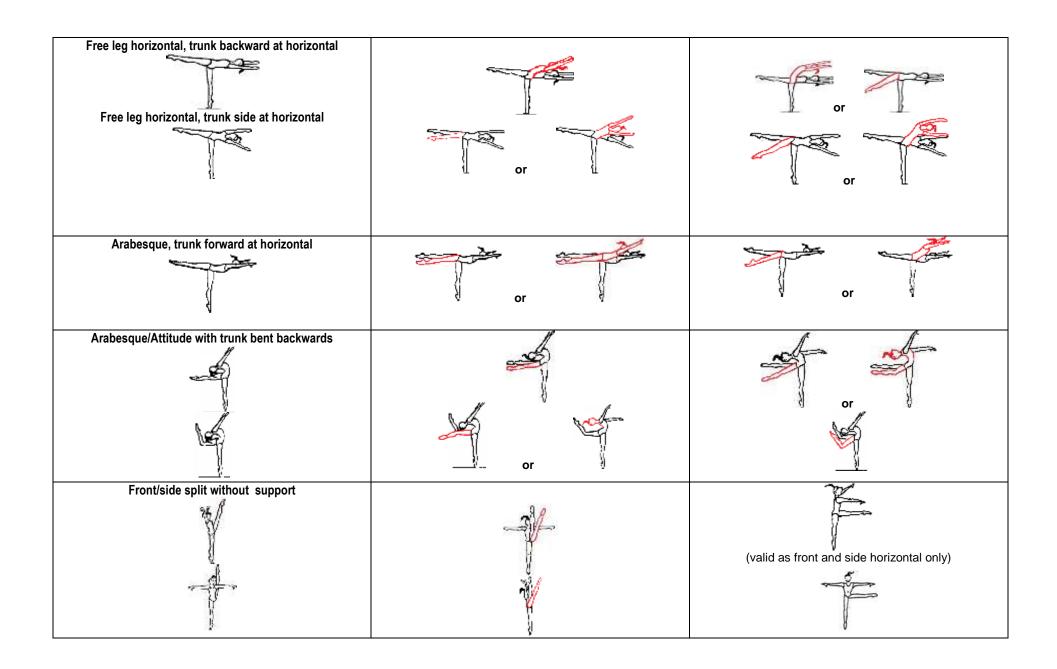
	0.10	0.20	0.30	0.40	0.50
16. Ring; with or without support	重量	9			
17. Balance lying on the floor with trunk lifted (legs maybe be separated to shoulder width)	هـ د				
18. Balance with support on the chest; with (Kabaeva) or without help of hands	Kb 🦾	6 12			
Dynamic Balances					
19. Passing from the stomach to the chest		_6_3v			
20. Dynamic balances with full body wave in all directions in the standing position (front, side, back) or passing to or from the floor	> 5 T	D			
) KAK D De				
21. Fouetté: min. 3 same or different shapes with the leg at the horizontal for min. 2 shapes; Leg above horizontal for min. 2 shapes			Leg at the horizontal for min 2 shapes + min 1 turn		Leg above horizontal for min 2 shapes + min 1 turn
22. Dynamic balances with support on the forearms with or without the movements of legs (Difficulties are considered the same)	movement backward into elbow stand				
23. Dynamic Balance with 2 or 3 shapes (Utyacsheva); also with turn				U ₂ also vice versa U ₃ (0.50)	U2 180 (0.60) with 180 turn in any phase, or viceversa U 180° (0.60)

24. Dynamic Balance: front split with support passing the free leg into back split balance with	Gz also vice versa
support (Gizikova), or; front split with support, half turn of the trunk into back split with hand support (Kapranova)	Kp also vice versa

9.3 Technical Directives

The following examples of Balance Difficulties are meant to be a guide for deviations in the shape which are valid and those which are not valid.

Types of Balances/Base	VALID	NOT VALID: Incorrect Shape
Free leg horizontal front/side (90° required)		
Arabesque free leg horizontal		
Attitude	or	



Back split without support	(slightly asymmetric position) or	(valid as arabesque only)
Front split without support with trunk bent backward at horizontal	or	
Side split without support with trunk side at horizontal	(slightly asymmetric position)	or
Front split with trunk bent backward below horizontal		
Ring without support	or or (slightly asymmetric position)	or or

10. ROTATIONS

10.1. Generalities

- 10.1.1. There are 2 types of Rotations:
 - A. Rotations on the foot: relevé (Pivot) or flat foot
 - B. Rotations on other parts of the body

All the Rotation Difficulties must have the following basic characteristics

- Minimum basic rotation of 360⁰ (except Rotation Difficulties # 6, 9,17: base 180⁰)
- Have a fixed and well defined shape during the rotation until the end

<u>Note</u>: well-defined shape means that the correct shape taken by the gymnast is held fixed during a minimum basic rotation; slight deviations in the shape = Execution faults. If the shape is not recognizable or held at all, the Difficulty is not valid

- 10.1.2. Rotation will be evaluated according to the number of rotations performed. In case of an interruption (hop), only the value of the rotations already performed prior to the interruption will be valid.
- 10.1.3. Rotations must be coordinated **with a minimum of 1** Fundamental Apparatus Technical element specific to each apparatus and/ or an element from the Non-Fundamental Apparatus Technical groups in any part of the Rotation to be valid.
- 10.1.4. In the series of identical Pivots (2 or more) they are performed one after the other without interruption and only with heel support. Each Pivot in the series counts as one Difficulty, except for the combination of identical "Fouettés," which counts as one Difficulty.
- 10.1.5. Different Rotations are Rotations with a different shape regardless of the number of rotations (valid also for "Fouettés" pivots).
- 10.1.6. The support leg whether **stretched or bent** does not change the value of the Difficulty.

10.1.7. Pivots with change of shape

- Counts as 1 Difficulty
- Each shape included in the pivot must have a minimum basic rotation.
- Passing from one shape to another must be performed without heel support and as directly as possible.
- With a minimum of 1 Fundamental Technical element specific to each apparatus and/or an
 element from the Non-Fundamental apparatus groups during each component of Pivot
 Difficulties.

10.1.8. "Fouetté"

- Counts as 1 Difficulty
- 2 or more identical or different shapes connected with heel support
- Various shapes may be performed:
 - a) isolated
 - b) combined (consecutively or alternating) within the same "Fouetté" but none of those shapes may be repeated in another Fouetté Rotation.
- During every two "Fouettés," one different Fundamental technical element or Non-Fundamental apparatus element is required.

45

- Counts as 1 Difficulty
 - For 2 or more identical shapes connected with or without heel support (0.10 for each additional rotation above the base 360°)
- During every two Illusions, one different Fundamental technical element or Non-Fundamental apparatus element is required.
- 10.1.10. Pivots with change of gymnast's level (support leg bending progressively or/and return to stretch position):
 - The first shape determines the base value
 - It is necessary to maintain vertical position of the trunk and horizontal position of the free leg.
 - The transition from one shape "support leg straight" to another shape "support leg bent" (or/and vice versa) must be slow and obviously gradual, during which the gymnast from the beginning to the end must maintain a relevé position.
 - It is necessary to add an arrow (arrows) specifying a direction of change of gymnast's level to the right of a symbol.
 - support leg bending progressively;
 - support leg returns to stretch position;
 - support leg bending progressively and return to stretch position

10.1.11. Requirements for Rotation Difficulty with ring and with back bend of the trunk (see page 37, Balances #9.1.6 and #9.1.7)

10.2. Criteria for development of Rotations value

- 10.2.1. For additional rotations for Pivots with a base value 0.10, or on flat foot or another part of the body: +0.10 for each additional rotation above the base 360°
- 10.2.2. For additional rotations in relevé: +0.20 for each additional rotation above the base 360° (180° base for #6, 9, 17)

May 2016

10.3. Table of Rotations Difficulty ()

	Value							
Types of Rotations	0.10	0.20	0.30	0.40	0.50			
			Rotations on the foot					
Free leg forward, trunk bent forward	& D.							
2. Free leg backward, trunk bent backward	3							
3. "Passé" (forward or side); or with bend of the upper back and shoulders	3 3 3 3 3 3 3 3 3 3							
4. Spiral turn ("tonneau") partial wave on 1 leg	1							
5. Forward: free leg horizontal (straight or bent)		₽						
		₽						
6. Split forward with or without support or trunk horizontal			*	V Is	→			
7. Side: Free leg or trunk horizontal		J'	1.4					
8. Split side with or without support			1,4	γ ' -				

Types of Rotations	0.10	0.20	0.30	0.40	0.50
Split side with or without support, trunk horizontal			₩ . 180°		180°
10. Arabesque: free leg horizontal or trunk horizontal or backward		7	7	-g -	
11. Split with or without support			Ž L	Y C	
12. Split with or without support, trunk horizontal or ring				†	P.
13. Penché: body bent at the horizontal or below, leg in back split or ring, rotation on flat foot				<u>r</u>	
14. Attitude or ring with support or backward		y 🕌	₹ 🖣	7 1	
15. Fouetté: Passé or with leg stretched at the horizontal then the horizontal in front, side, "arabesque", or "attitude"	* * * * * * * * * * * * * * * * * * *				

Types of Rotations	0.10	0.20	0.30	0.40	0.50
16. Cossack	8 75				
17. Front split; trunk bent back below horizontal from standing position or from the position on the floor					↓ ↑ 180°
					1 d 180°
18. Front split with support passing the free leg into back split balance with support (Gizikova)				Gz or vice versa	
19. Illusion: trunk bent forward / side; also backward					
		Rotations on other	parts of the body		
20. Rotation on the stomach, legs close to ring or legs in split, without support of the hand (Kanaeva) or on the back (Ralenkova)	RI	2	Kn		
21. Rotation in a split with help of the hand, without interruption bent forward or backward	→	₩			

10.4. Technical Directives

The following examples of Rotation Difficulties are meant to be a guide for deviations in the shape which are valid and those which are not valid.

Types of Rotations/Base	VALID	NOT VALID: Incorrect Shape
Spiral turn ("tonneau") with contraction of the trunk on 1 leg	or or	Valid as simple passe
Pivot on relevé; back split with ring; trunk forward at horizontal		
Fouetté Passé	or P	
Fouetté with leg in horizontal	F or F	or F
Rotation on stomach, legs close to ring	or V	

INDIVIDUAL EXERCISES EXECUTION (E)

1. Evaluation by the Execution Jury

- 1.1. The Execution Jury demands that elements be performed with aesthetic and technical perfection.
- 1.2. The gymnast is expected to include in her exercise only elements that she can perform with complete safety and with a high degree of artistic and technical mastery. All deviations from that expectation will be deducted by the E-jury.
- 1.3. The E-jury is not concerned with the difficulty of an exercise. The jury is obligated to deduct equally for any error of the same magnitude regardless of the difficulty of the element or the connection.
- 1.4. Judges of the E-Jury (and the D-jury) must remain up-to-date with contemporary rhythmic gymnastics, must know at all times what the most current performance expectation for an element should be, and must know how standards are changing as the sport evolves. In this context they must also know what is possible, what is reasonable to expect, what is an exception, and what is special.
- 1.5. All deviations from correct performance are considered artistic or technical errors and must be evaluated accordingly by the judges. The amount of the deduction for small, medium, or large errors is determined by the degree of deviation from the correct performance. The following deductions will apply for each and every discernible artistic or technical deviation from the expected perfect performance. These deductions must be taken regardless of the difficulty of the element or exercise.
 - Small Error 0.10: any minor or slight deviation from the perfect artistic or technical execution
 - Medium Error 0.20-0.30: any distinct or significant deviation from the perfect artistic or technical execution
 - Large Error 0.50+: any major or severe deviation from the perfect artistic or technical execution

2. Execution (E) Score: 10.00 points

The E- Score includes deductions for:

- Artistic faults
- Technical faults

3. E- Panel

The Execution 6 judges are divided into 2 subgroups:

- ➤ The first (E) subgroup 2 judges evaluate the Artistic faults of the exercise
- The second (E) subgroup 4 judges evaluate the Technical faults

Penalties for Artistic and Technical faults are added together and then deducted from 10.00 points to determine the final E- score.

4. ARTISTIC COMPONENTS

4.1. UNITY OF COMPOSITION

4.1.1. Guiding Idea: Character

- a) A composition should be developed to create a unified artistic image or guiding idea from the beginning to the end, expressed through the body and apparatus movements.
- b) The character of the music should be chosen in respect to the age, technical level, and artistic qualities of the gymnast, and ethical norms.

- c) The music should be in harmony with the exercise and the gymnast
- d) Changes in the character and/or speed in the music should be reflected by changes in the character and/or speed of the movements; these changes should be harmoniously combined

4.1.2. Connections

- a) The composition should be developed by technical, aesthetic and connecting elements, where one movement passes logically and smoothly into the next without unnecessary stops or prolonged preparatory movements.
- b) The use of different levels and directions of the body movements and directions and planes of the apparatus should be linked together with a clear purpose.
- c) Connections between movements which disrupt the unity of the composition are penalized each time:
 - Transitions between movements which are illogical, abrupt or unnecessarily long
 - Prolonged preparatory movements before Body Difficulties
 - Unnecessary stops between movements
- d) The composition should not be a series of disconnected Body Difficulties or apparatus elements. Parts of the composition or an entire composition which is a series of disconnected elements lacks unity and is penalized.
- e) In the beginning and in the end of the composition, the gymnast has to be in contact with the apparatus. The position of the gymnast in the beginning of the exercise should be justified and used for the initial movement of the apparatus.

4.2. MUSIC AND MOVEMENT

4.2.1. Rhythm

- a) The movements of the body as well as the apparatus must correlate precisely with the musical accents, and the musical phrases; both the body and apparatus movements should emphasize the tempo/pace of the music.
- b) Movements which are performed separate from the accents or disconnected to the tempo established by the music are penalized each time.

Explanations

Objectives for music and movement:

- create a variety of movements to avoid monotony and repetition
- use the music in different ways even when the tempo and the beat are the same

Coaches and judges are encouraged to study and understand basic musical structure and rhythmical patterns to guide the creation and evaluation of the movements according the music.

The following are important concepts for understanding how to fit the movements with the musical/rhythmic structures and how to consider positioning specific movements on specific accents or beats to create specific artistic 'effects:'

- Musical phrase: a melodic part, a succession of notes forming a distinctive sequence
- Melody: A rhythmically organized sequence of single tones so related to one another as to make up a particular phrase or idea
- Ground rhythm
- Metronomic speed

Possibilities/examples of different rhythmical patterns:

- syncopation: a temporary displacement of the regular metrical accent in music caused typically by stressing the weak beat (intentionally « using » the weak beat).
 Example: The gymnast goes into a balance on the weak beat in the bar and uses the strong beat to stand there without using her body to mark the accent, creating an intentional effect.
- Contratempo
- Triolas

4.2.2. Dynamic Changes

- a) The energy, power, speed and intensity of the movements must correspond to the dynamic shifts and changes in the metronomic speed.
- b) The gymnast should show dynamic changes by contrasts in the energy, power, speed and intensity of both her body and apparatus movements according to changes in the music.
- c) An exercise where the energy, power, speed and intensity are monotonous (without any contrast or change) lacks dynamism and is penalized.

4.3. BODY EXPRESSION

- a) Union of strength, beauty and elegance of movements
- b) Ample participation of the body segments (head, shoulders, trunk, hands, arms, legs, etc.) to create supple, plastic movements which convey character, communicate feeling, emphasize the accents, create subtlety and finesse, and create amplitude.
- c) Segmentary, rigid or underdeveloped body movements are penalized according to the degree of prevalence in the exercise

4.4. VARIETY

- a) **Directions and trajectories** (forward, backwards, arcs, etc.): creating different patterns to use the entire floor area in a varied and complete manner
- b) **Levels and modalities of traveling**: gymnast in flight, standing, on the floor, running, skipping, stepping, etc.
- c) Apparatus Elements: the apparatus elements should be performed on various planes, in different directions, on different parts of the body, with different techniques, etc. When the apparatus elements are repeated or the all performed on the same plane without any changes, this lack of variety is penalized.

5. Artistic Faults	0.10	0.20	0.30	0.40	0.50	0.60	0.70	0.80	0.90	1.00
GUIDING IDEA: CHARACTER	The character or idea is		The character or idea is		The exercise lacks					
The style and character of the	evident and developed with		present but not fully		any defined					
movements reflect the character of the	only few brief inconsistencies		developed through the		character or idea					
music; this character forms a guiding	due to small artistic faults		entire composition							
idea developed through a beginning,										
middle and end										
CONNECTIONS	Isolated interruption, each									Entire exercise is a
Logical and smooth transitions from	time up to 1.00									series of
one movement to the next										disconnected
			Facility of a set of the tipe			-				elements
			For lack of contact with the							
			apparatus in the beginning							
			and end (composition							
			fault)							
			Unjustified start position							
RHYTHM	Isolated interruption, each									Entire exercise is
Harmony between movements and:	time up to 1.00									disconnected from the
Musical accents, phrases, and tempo										rhythm (background
										music)
			A musical introduction		Absence of harmony					
			longer than 4 seconds		between music-					
			without movement		movement at the					
					end of the exercise					
DYNAMIC CHANGES		The gymnast's movements do not								
Energy, power, speed and intensity of		respect dynamic								
movement corresponds to dynamic		changes in the music								
changes in music		OR the gymnast's								
		movements do not								
		create dynamic changes								
BODY EXPRESSION	Isolated moments where not	Insufficient participation of	Segmentary, rigid							
	all segments participate fully	the body segments	movements in the entire							
			exercise							

VARIETY					
Directions	Insufficient variety in the use of directions and trajectories				
	Movements performed in one place on the floor area for a long time				
	Entire floor area is not used				
Levels and traveling	Insufficient variety in the use of levels and modalities of traveling				
Apparatus elements	Lack of variety in the planes, directions, types of Apparatus elements				

6. Technical Faul	Its: penalized for each element a	at fault, except for overall	penalties
Penalties	0.10	0.30	0.50 or more
Body movements			
Generalities	Incomplete movement or lack of amplitude in the shape of jumps, balances and rotations Travelling without throw: adjusting the body position on the floor		
Basic technique	Body segment incorrectly held during a movement (each time, up to a maximum of 1.00 point), including the incorrect, asymmetrical position of the shoulders during a body element Loss of balance: additional	Loss of balance:	
	movement without travelling	additional movement with travelling	Loss of balance with support on one or both hands or on the apparatus Total loss of balance with fall: 0.70
Leaps/Jumps	 Heavy landing Incorrect landing: (example: clearly arched back during the final phase of landing) 		
Balances	Shape neither fixed nor held		
Rotations	 Shape neither fixed nor held Support on the heel during a part of the rotation when performed in "relevé" Hop(s) without travelling Travelling (sliding) during the rotation 	Axis of the body not at the vertical and ending with one step Hop(s) with travelling	
Pre-acrobatic Elements	 Heavy landing Unauthorized technique pre- acrobatic/non-pre-acrobatic element 		
Apparatus			
Loss of the apparatus (for the loss of 2 Clubs in succession: the judge will penalize one time based on the total number of steps taken to		Loss and retrieval without travelling	Loss and retrieval after 1-2 steps • Loss and retrieval after 3 or more steps: 0.70 • Loss outside the floor area (regardless of distance): 0.70 Loss of the apparatus which does not leave the floor area and use of the replacement apparatus:
retrieve the farthest clubs)			Loss of the apparatus (no contact) at the end of the exercise: 0.70

Penalties	0.10	0.30	0.50 or more
	Imprecise trajectory and catch in	 Imprecise trajectory 	Unusable apparatus
	flight with 1 step	and catch in flight with	(0.70)
Technique		2 or more steps	
	Lancing to the Miles of the	"Chasse" steps in R	
	Incorrect catch with involuntary contact with the body	Static apparatus **	
	Roj	pe	
	Incorrect handling: amplitude,		
	shape, work plane, or for the		
	rope not held at both ends (each time, up to a maximum		
Basic technique	of 1.00 point)		
	Loss of one end of the rope with		
	a short stop in the exercise		
	Slightly feet caught in the rope	Involuntary wrappings	
		around the body or part	
		of it with interruption in	
		the exercise	
	Knot without interruption in the	Knot with interruption in	
	exercise	the exercise	
	Hoo	op '	
	 Incorrect handling: alteration in the work plane, vibrations, 		
	irregular rotation on the		
	vertical axis (each time, up to		
	a maximum of 1.00 point)		
	Catch after throw: contact with	Catch after throw:	
Docio tochnique	the forearm	contact with the arm	
Basic technique	Involuntary, incomplete roll		
	over the body		
	Incorrect roll with bounce		
	Sliding on the arm during		
	rotations Passing through the hoop: feet		
	caught in the hoop		
	Ва	II	
	Incorrect handling: ball held		
	against the forearm ("grasped")		
	(each time, up to a maximum		
	of 1.00 point) • Involuntary, incomplete roll		
Basic technique	over the body		
	Incorrect roll with bounce		
	Catch with the involuntary help		
	of the other hand (Exception:		
	catches outside the visual field)		
	Clu	bs	
	Incorrect handling (irregular		
	movement, arms too far apart during mills, etc., each time, up		
	to a maximum of 1.00 point)		
Danie te skuluur	Alteration of synchronization in		
Basic technique	the rotation of the 2 clubs during		
	throws and catches		
	Lack of precision in the work		
	planes of the clubs during asymmetric movements		
	L asymmetric movements		

Penalties	0.10	0.30	0.50 or more				
Ribbon							
Basic technique	Alteration of the pattern formed by the ribbon (snakes, spirals insufficiently tight, not the same height, amplitude, etc.) (each time, up to a maximum of 1.00 point) Incorrect handling: imprecise passing/transmission, ribbon stick involuntarily held in the middle, incorrect connection between the patterns, snap of the ribbon (each time, up to a maximum of 1.00 point)	Involuntary wrappings around the body or part of it with interruption in the exercise					
	Knot without interruption in the exercise	Knot with interruption in the exercise					
	The end of the Ribbon stays on the floor involuntarily during the performance of pattern, throws, échappés, etc.						

^{**} Static Apparatus (see Individual Difficulty page 22, # 3.5)

GROUP EXERCISES GENERALITES

1. NUMBER OF GYMNASTS

- 1.1. Each group consists of 6 gymnasts: 5 gymnasts participate in each exercise and the remaining gymnast is allowed to be in the competition area during the performance of the exercise (in case of an incident with one of her partners).
- 1.2. If during an exercise a gymnast leaves the group for valid reason:
 - the gymnast may be replaced with another gymnast (Coordinator Judge penalty)
 - if the gymnast is not replaced, the exercise is not evaluated

2. ENTRY

2.1. The placing of the group on the floor area must be done with rapid marching and without musical accompaniment (Coordinator Judge penalty)

GROUP EXERCISES DIFFICULTY (D)

1. DIFFICULTY OVERVIEW

- **1.1.** Gymnasts must include only elements that they can perform safely and with a high degree of aesthetic and technical proficiency
- **1.2.** There are five **Difficulties components**: Body Difficulty (**BD**), Exchange Difficulty (**ED**) Dance Steps Combinations (**S**), Dynamic Elements with Rotation (**R**), and Collaborations (**C**).
- **1.3.** The components of Difficulty which are specific to Group exercise:
 - Exchanges (ED): difficulties with exchanges of the apparatus between the gymnasts
 - Collaborations (C): among the gymnasts and the apparatus
- **1.4.** The performance order of Difficulties is free; however, the Difficulties should be arranged logically and smoothly with intermediate movements and elements which create a composition with an idea that is more than a series or list of Difficulties.
- **1.5.** The Difficulty judges identify and record Difficulties in order of their performance
 - **D1, D2** judges: evaluate the number and value of the **BD**, number and the value of **ED**, number and value **S** and record them in symbol notation
 - D3, D4 judges: evaluate the number and value of the R and number and value C and record them in symbol notation
- **1.6.** The Difficulty score is 10.00 point maximum.

1.7. Requirements for Difficulty:

Difficulty components connected with apparatus Technical elements	Difficulty without Exchanges: Body Difficulty	Difficulty with Exchange: Exchange Difficulty	Dance Steps Combination	Dynamic Element with Rotation	Collaboration
Symbols	BD Min. 4	ED Min. 4	S Min.1	R Max.1	C Min. 4
	Max 9 (1 by				
Body Difficulty Groups	Jump/Leaps-Min.1 Balances- Min.1 Rotations- Min.1				

2. DIFFICULTY WITHOUT AND WITH EXCHANGE: BD and ED

2.1. BD Definition

- 2.1.1. All the **BD** elements listed for the individual exercises are also valid for Group exercises (see Difficulty Tables 8 -10 of Individual Exercises) (, , T, b).
- 2.1.2. Body Difficulty Group:
 - Jumps/ Leaps △
 - Balances T
 - Rotations of
- 2.1.3. Minimum 1 Difficulty from each Body Group should be present and executed simultaneously by all 5 gymnasts.
- 2.1.4. It is not possible to perform more than 5 **BD** with a value above 0.10; the 5 highest will be counted.
- 2.1.5. Each **BD** is counted only once; if the BD is repeated, the Difficulty is not valid (**no penalty**).
- 2.1.6. BD must be executed by all 5 gymnasts to be valid. Difficulties will not be valid if they are not performed by all 5 gymnasts, either due to a composition fault or any of the technical faults of one or several gymnasts

Explanations

The Difficulties may be performed:

- simultaneously or in very rapid succession
- by the 5 gymnasts together or by subgroups
- with the same or different types and values for all 5 gymnasts
- 1-2 gymnasts can perform one or more BD during S and C for the purposes of enhancing the choreography or supporting the guiding idea of the composition. The Difficulty is not registered and it is not evaluated.
- 2.1.7. The lowest value **BD** performed by one of the gymnasts will determine the value of the **BD**.
- 2.1.8. The simultaneous performance of 3 or more different Body Difficulties by all 5 gymnasts is not authorized. In such a case, the **BD** will not be valid.

Explanations/Examples

Not authorized: 3 BD performed at the same time:

- 3 gymnasts: «jeté with a turn»
- 1 gymnast «Cossack jump»
- 1 gymnast total body wave with spiral ("Tonneau")

- 2.1.9. Series: an identical repetition of 2 or more jumps/leaps or pivots; each jump/leap or pivot in the series counts as 1 Jump/Leap or pivot difficulty.
- 2.1.10. New Body Difficulties: see 2.1.6 (Individual)
- 2.1.11. Requirements for BD: (See Individual 2.2)
- 2.1.12. Evaluation of BD: (See Individual 2.3)

2.2. ED Definition

- 2.2.1. An Exchange of apparatus where all 5 gymnasts must participate in two actions:
 - Throwing her own apparatus to a partner
 - Receiving the apparatus from a partner

Explanations

Exchanges may be performed:

- simultaneously or in very rapid succession
- · with the gymnasts in place or traveling
- by the 5 gymnasts together or by subgroups
- between 1 type or 2 types of apparatus
- with the same or mixed levels of the height/parabolas of the throws

Note for Rope/Ribbon: An ED by throwing the Rope or the Ribbon is valid only if the apparatus is totally free in space for any length of time.

Note for Ribbons: When exchanging the Ribbons, the gymnasts must generally catch the apparatus by the end of the stick. However, it is permitted to intentionally catch the Ribbon by its material within a zone of approximately 50 cm. from the attachment, provided that this catch is justified for the next movement or the final pose

Note for clubs: An ED is valid with the throw of 1 Club as well as with the throw of 2 Clubs.

- 2.2.2. Only Exchanges by medium or large throws of the apparatus between the gymnasts are valid as ED.
- 2.2.3. The Exchanges may be of the same value for all 5 gymnasts or of different values; the lowest value **ED** performed by one of the gymnasts will determine the value of the **ED**.
- 2.2.4. Body Difficulty with a value of 0.10 may be performed during the **ED** (as criteria in the value of the **ED**) but will not count as a **BD**. A **BD** with a value of more than 0.10 performed during an **ED** will not be evaluated as a **BD** not counted as criteria for the **ED**.

2.2.5. Requirements:

In order to be valid, the **ED** must be performed by all 5 gymnasts without any of the following serious technical faults:

- a) Loss of apparatus, including 1 or 2 clubs
- b) Loss of balance with support on the hand or apparatus or fall of the gymnast
- c) Collision of the gymnasts or apparatus

2.2.6. **Value:**

- 2.2.6.1. Base value for throw and catch by all 5 gymnasts: 0.20
- 2.2.6.2. The value of the ED may be increased by additional criteria

2.2.6.3. Additional criteria (same or different) are valid only when executed by all 5 gymnasts

	Explanations/ Examples
	Criteria: 0.10 for each For throw and/or catch
	NB: Criteria performed immediately before the throw or immediately after the catch are not considered for the value of the exchanges
→6	Distance: 6 meters between the gymnasts during the throw and/or during the catch (when it is intended as part of the choreography)
	Throw and/or catch on the floor: gymnasts must already be on the floor and not moving towards the floor during the throw and/or catch (when it is intended as part of the choreography)
	One element of rotation during the throw, during the flight, during the catch of the exchange
BD	With BD with value of 0.10 performed either on the throw or the catch
Ø	Outside the visual field
#	Without the help of the hands
1	2 Clubs together simultaneously or asymmetric or in cascade
-	Under the leg/ legs
Ø	Oblique throw of the Hoop O
-0-	Passing through the apparatus during throw and/or catch $({ m U},{ m O}$)
/ / / / / / / / / / / / / / / / / / /	Throw after bounces on the floor/ throw after rolling on the floor Direct re-throw/ re-bound without any stops – all apparatus
-	Throw of the open and stretched ${\sf U}$ (held by one end or the middle)
U	Catch of the Rope with one end in each hand
θ	Throw with rotation around the axis (Hoop) or rotation in the horizontal plane (Club(s))
388c	Direct catch with rolling of apparatus over the body
T	Catch of the Ball () with one hand or catch of a club in one hand which holds the second club
Ġ	Direct catch of the O in rotation
‡	Mixed catch of \mathcal{U} , \blacksquare

3. FUNDAMENTAL AND NON-FUNDAMENTAL APPARATUS TECHNICAL GROUPS

3.1. Definition:

- 3.1.1. See Individual 3.1.1 and 3.1.2
- 3.1.2. Fundamental Apparatus Technical Groups may be performed during Body Difficulties, Dance Steps Combinations, Dynamic Elements with Rotation criteria, Collaborations, Exchanges or connecting elements.

3.2. Requirements:

3.2.1. **Fundamental Apparatus Elements**: All Fundamental Apparatus Technical groups are not required for group exercise. Exception: minimum one Fundamental Apparatus Technical element is required for **S.** Variety of choice from Fundamental Apparatus Technical group and Non-Fundamental Apparatus Technical group is required, lack of variety is penalized in the Artistic component.

3.2.2 Apparatus Technical elements are not limited but cannot be performed identically during **BD** except during the series of jumps/ leaps and pivots.

Explanations				
Different apparatus elements are	On different planes			
performed:	In different directions			
	On different levels			
	With different amplitude			
	On different parts of the body			
Note: identical apparatus elements performed on two different body difficulties are not considered				
"different" apparatus elements. Difficulty repeated with identical apparatus element will not be valid.				

- **3.3.** Summary Tables of Fundamental and Non-Fundamental Technical Groups: See Individual Difficulty 3.3 and 3.4
- 3.4. Static Apparatus: See Individual Difficulty 3.5
- 4. Dance Steps Combination (S)
- **4.1.** See Individual 4.1.1 4.1.5, 4.5 (use of both hands in the apparatus handling is not required for Group)

Explanations

The Dance Steps Combination may be performed:

- Same or different by all 5 gymnasts
- Same or different by subgroups
- **4.2.** The following are possible during S:
 - **BD** with a value of 0.10 point max (Example: "cabriole" jump, "passé" balance).
 - Throws (small, medium, large) if they support the idea of the dance or helps increase amplitude and variety in the movement; part of the dance steps may be performed under the flight as long as there is a minimum 1 Fundamental Apparatus Technical element
 - Collaborations which do not interrupt the continuity of the S
- 4.2.1. It is not possible to perform:
 - R during S
 - · Completely on the floor

Explanations Guide for creating Dance Steps Combinations

Continuous, connected dance steps, namely:

- Any classical dance steps
- Any ballroom dance steps
- Any folkloric dance steps
- Any modern dance steps

Logically and smoothly connected without unnecessary stops or prolonged preparatory movements Variety in the levels, directions, speed and modalities of movement and <u>not</u> simple movements across the floor (like walking, stepping, running) with apparatus handling.

Created with different rhythmical patterns with the apparatus in motion during the entire combination (planes, directions, levels and axis).

With partial or complete traveling

- 4.2.2. Dance Steps Combinations will not be valid in the following cases:
 - Less than 8 seconds of dance.
 - Major alteration of the basic technique of the apparatus handling (Faults of 0.30 penalty or more by Execution judges).
 - No relation between the rhythm and character of the music and the body and apparatus movements

- Without a minimum 2 different varieties of movement: modalities, rhythm, directions, or levels in each Dance Steps Combinations
- Missing a minimum 1 Fundamental Apparatus Technical elements
- The entire combination performed on the floor

5. Dynamic Elements with Rotation:

5.1. See Individual; the basic definition must be met by all 5 gymnasts to be valid

Explanation

The R may be performed:

- simultaneously
- in succession by subgroups
- **5.2.** The base value of **R** can be increased by using additional criteria. Additional criteria may be performed during the throw of the apparatus, during the body rotation under the throw and during catch of the apparatus
- **5.3.** The **R** value is determined by the number of rotations and executed criteria: if the final rotation is executed after the catch, this rotation and the criteria belonging to this rotation are not valid
- **5.4.** The value is determined by the lowest number of rotations executed and number of criteria by all 5 gymnasts
- **5.5.** See Individual (5.1. Requirements, 5.2. Summary Table of Additional Criteria for R , 5.3. Choice of body movements in R, 5.4. Pre-acrobatic elements).
- **5.6.** The same rotation (pre-acrobatic elements, chaîné, etc.) may be used one time in **R** and one time in **ED** and / or in **C**

6. Collaborations (C)

6.1. Definition:

A Group exercise is defined by **cooperative work** where each gymnast enters into a relationship with one or more apparatus and one or more partners

Explanation

The successful Collaboration depends on a perfect coordination between the gymnasts, performed:

- With or without direct contact
- All 5 gymnasts together or in subgroups
- With a variety of traveling, directions and formations
- With or without rotation
- With possible lifting of one or several gymnasts and/or with support on the apparatus or gymnasts

6.2. Requirements:

- 6.2.1. All 5 gymnasts must participate in the Collaboration action(s), even if with different roles, otherwise the Collaboration is not valid.
- 6.2.2. All 5 gymnasts must be in a relationship either directly and/or by means of the apparatus.
- 6.2.3. For Collaborations with rotation: the apparatus must be thrown to a partner during the rotation and not thrown after she completes her rotation

6.3. Tables of Collaborations

Value			Types of Collaboration
0.10	0.20	0.30	Without throw of the apparatus
С			 gymnasts or apparatus passing over, under, or through the apparatus movements or partners
			With throw or transmission of one or more apparatus
	CC		 throw: small, medium, or large of one or more apparatus transmission: passing the apparatus between partners with different techniques: rolls, rolls on the floor, bounces, sliding, etc.
			With a simultaneous medium or large throw or medium or large catch of two or more apparatus by the same gymnast
		c ^z	Throw Note: a minimum of 3 clubs must be thrown, or 1 (or 2) club + 1 additional apparatus
		с₩	Catch Note: not valid when two or more apparatus are connected together in a tight ("locked") position.

6.4. Table of Collaborations with body rotation

	Val	ue		Types of Collaboration	
0.20	0.30	0.40	0.50		
CR 1 gym	CR2 2-3 gym			Throw of own apparatus by one/two or several gymnasts and immediate catch of own or a partner apparatus after: A dynamic element of body rotation under the flight of the apparatus with loss of visual control of the apparatus It is possible to perform the dynamic element with the help of the partner(s) (lifting)	

CRR 1 gym	CRR2 2-3 gym		 Throw of own apparatus by one/two or several gymnasts and immediate catch of own or a partner apparatus after: A dynamic element with body rotation under the flight of the apparatus with loss of visual control of the apparatus With passing above, below or through one or several apparatus and/or partners Possible passing above, below or through with the help of one or more partners and/or apparatus of one or more partners: active support on the gymnast(s) or on apparatus or lifting by one or more partners and/or the apparatus
		CRRR	Medium or large throw own apparatus by one or several gymnasts and immediate catch of own or a partner apparatus after: Passing through a partner's apparatus during the flight (apparatus held neither by the partner nor by the gymnast passing through) with dynamic element of body rotation with loss of visual control

• Collaborations with rotation can be combined with the collaboration with simultaneous throw C or simultaneous catch C ↓ . In such a case, the value of the collaboration is given by addition of the values of the two components.

• Collaborations with rotation cannot be combined with C or CC.

Additional Criteria for C[♣], C W, CR, CRR, CRRR:

without help of the hand(s): +0.10

outside the visual field: +0.10

• For CR, CRR, CRRR: when executed by a minimum 1 gymnast performing the main action of body rotation with loss of visual control, valid one time per throw and/or one time per catch per Collaboration with rotation

6.5. Collaborations are valid if performed by all 5 gymnasts without any of the following serious faults:

- a) All 5 gymnasts do not participate in the collaboration action(s)
- b) Loss of apparatus, including 1 or 2 clubs
- c) Loss of balance with support on the hand or apparatus or fall of the gymnast
- d) Collision of the gymnasts or apparatus
- e) Immobile gymnast or apparatus/gymnast without apparatus, each for more than 4 seconds
- f) Prohibited element
- g) The apparatus is thrown to her partner <u>after</u> she completes her rotation (the apparatus must be in flight during the rotation)

6.6. Prohibited elements with Collaboration

- Actions or positions by leaning on one or several partners without contact with the floor, maintained for longer than 4 seconds
- Carrying or dragging a gymnast over the floor for more than 2 steps
- Walking with more than one support over one or several gymnasts grouped together
- Side or front splits on the floor, with a stop in the position;
- Support on one or two hands or on the forearms without any other contact with the floor, without walkover/cartwheels and with stopping in the vertical position.
- Forming pyramids

6.7. New Original Apparatus Elements: See Individual 6.5

7. Difficulty score (D): The **D**-Judges evaluate the Difficulties, apply the partial score and deduct possible penalties, respectively:

7.1. Subgroup 1 (D1 and D2)

Difficulty	Minimum/Maximum	Penalty 0.30
Body Difficulties, in their	Minimum 4	Less than 1 Difficulties of each Body Group
performance order		(^, T, d): penalty for each missing
		Difficulty
		Less than 4 BD performed
		More than 5 BD above 0.10
Exchange Difficulties, in their	Minimum 4	Less than 4 ED performed
performance order		
Dance Steps Combinations	Minimum 1	Missing minimum 1

7.2. Subgroup 2 (D3 and D4)

Difficulty	Minimum/Maximum	Penalty 0.30
Dynamic Elements with Rotation	Maximum 1	More than 1
Collaborations	Minimum 4	Missing minimum 4

GROUP EXERCISES EXECUTION (E)

1. Evaluation by the Execution Jury

- 1.1. The Execution Jury is to demand that elements be performed with aesthetic and technical perfection.
- 1.2. The gymnast is expected to include in her exercise only elements that she can perform with complete safety and with a high degree of artistic and technical mastery. All deviations from that expectation will be deducted by the E-jury.
- 1.3. The E-jury is not concerned with the difficulty of an exercise. The jury is obligated to deduct equally for any error of the same magnitude regardless of the difficulty of the element or the connection.
- 1.4. Judges of the E-Jury (and the D-jury) must remain up-to-date with current rhythmic gymnastics, must know at all times what the most current performance expectation for an element should be, and must know how standards are changing as the sport evolves. In this context they must also know what is possible, what is reasonable to expect, what an exception is, and what is special.
- 1.5. All deviations from correct performance are considered artistic or technical errors and must be evaluated accordingly by the judges. The amount of the deduction for small, medium, or large errors is determined by the degree of deviation from the correct performance. The following deductions will apply for each and every discernible artistic or technical deviation from the expected perfect performance. These deductions must be taken regardless of the difficulty of the element or exercise.
- 1.5.1. Small Error 0.10: any minor or slight deviation from the perfect artistic or technical execution.
- 1.5.2. Medium Error 0.20-0.30: any distinct or significant deviation from the perfect artistic or technical execution.
- 1.5.3. Large Error 0.50+: any major or severe deviation from the perfect artistic or technical execution.

2. Execution (E) Score 10.00 points

The E- Score includes deductions for:

- Artistic faults
- Technical faults

3. Evaluation by E- Panel

The Execution 6 judges are divided into 2 subgroups:

- > The first (E) subgroup 2 judges evaluate the Artistic faults of the exercise: 1 common score
- The second (E) subgroup 4 judges evaluate the Technical faults: give penalties independently (average of the two middle scores)

The **E-** score deductions will be the sum of the two partial **E-** score deductions (Artistic and Technical).

4. Artistic Component

- 4.1. Contact with the apparatus and gymnasts
- 4.1.1. At the beginning or during the exercise, one or several gymnasts cannot remain without apparatus for longer than 4 seconds
- 4.1.2. If the apparatus and the gymnasts do not start moving simultaneously, the various moves must follow each other rapidly within a maximum of 4 seconds to avoid one or several static gymnasts/apparatus.
- 4.1.3. During the Collaborations, it is possible for one or several gymnasts to be in possession of two or more apparatus and their partners having none, under the condition that such a situation is 4 seconds or less.
- 4.1.4. At the end of the exercise, each gymnast may hold or be in contact with one or several apparatus. In this case, one or several gymnasts may be without apparatus in the final position.
- 4.1.5. It is possible to begin or end an exercise "lifting" one gymnast or several gymnasts with support on the apparatus and/or the gymnasts; for the start position, the gymnasts must transition out from the lift not more than 4 seconds after the exercise begins.
- 4.2. **Character, Rhythm, Dynamic changes**: all the norms mentioned in 4.1.1, 4.2.1 and 4.2.2 are also valid for Group exercises
- 4.3. **Body Expression**: The collective work of the Group should include the same beauty, elegance and intensity of movements by all gymnasts
- 4.4. Variety
- 4.4.1. Formations: minimum 6

Explanations

Formations should be created with a variety in the following:

- Placements in different areas of the floor area: center, corners, diagonals, lines,
- Distribution of the positions within the formations (facing forward, back, one another, etc.)
- Design: circles, lines in all directions, triangles, etc.
- Amplitude: size/depth of the design (wide, closed, etc.).
- 4.4.2. **Exchanges**: Various types of throws and/ or catches should be used.

Explanations

- Various heights of the throws, including mixed heights where some fly very high and others medium at the same time
- Various techniques of the throws
- Various techniques for the catches
- · Various combinations of the same or different criteria

4.4.3. Organization of the Collective Work

 The typical character of the Group Exercise is the participation of each gymnast in the homogeneous work of the group in a spirit of cooperation. Each composition should have various types of organization in the collective work with a minimum 1 of each of the following types of collective work:

Explanations Guide for collective work

- 1. <u>Synchronization</u>: simultaneous execution of the **same** movement with the same amplitude, speed, dynamism, etc.
- 2. <u>"Choral" execution:</u> simultaneous execution of **different** movement (by the 5 gymnasts or in subgroups) with different amplitude or speed or direction
- 3. <u>Rapid succession or "cannon"</u>: execution by the 5 gymnasts (or subgroups) one after the other. The movement begins immediately after or during the same movement by the previous gymnast or the subgroup.
- 4. <u>Contrast</u>: execution by the 5 gymnasts (or subgroups) in contrast by speed (slow-fast) or intensity (with force-softly) or level (standing-floor) or direction or movement (pause-continue)
- 5. <u>Execution in collaboration</u>: each gymnast enters into a relationship with one or more apparatus and one or more partners

Note: It is possible to combine different types of collective work

- 4.4.4. **Directions and Travelling:** creating different patterns to use the entire floor area in a varied and complete manner, gymnast in flight, standing, on the floor, running, skipping, stepping, etc.
- 4.4.5. **Apparatus Elements**: the apparatus elements should be performed on various planes, in different directions, on different parts of the body, with different techniques, etc. When the apparatus elements are repeated or the all performed on the same plane without any changes, this lack of variety is penalized.

RG Code of Point 2017-2020 70 March 2017

5. Artistic Faults	0.10	0.20	0.30	0.40	0.50	0.60	0.70	0.80	0.90	1.00
CONTACT WITH APPARATUS/GYMNASTS			At the beginning or during the exercise, one or several gymnasts are without apparatus for more than 4 seconds None of the 5 gymnasts are in contact with any apparatus in the final position. At the start of the exercise, one gymnast remains in a lift position for longer than 4 seconds							
GUIDING IDEA: CHARACTER The style and character of the movements reflect the character of the music; this character forms a guiding idea developed through a beginning, middle and end	The character or idea is evident and developed with only few brief inconsistencies due to small artistic faults		The character or idea is present but not fully developed through the entire composition		The exercise lacks any defined character or idea					
RHYTHM										
Harmony between movements and: Musical accents, phrases, and tempo	Isolated interruption, each time up to 1.00									Entire exercise is disconnected from the rhythm (background music)
Lack of synchronization between individual rhythm and that of the group	Each lack of synchronization, each time up to 1.00									Entire exercise lacks synchronization between the gymnasts (1.00)
			A musical introduction longer than 4 seconds without movement		Absence of harmony between music-movement at the end of the exercise					

DYNAMIC CHANGES Energy, power, speed and intensity of movement corresponds to dynamic changes in music		The gymnast's movements do not respect dynamic changes in the music OR the gymnast's movements do not create dynamic changes when the music lacks dynamic changes					
BODY EXPRESSION		Lack of expressivity (beauty, elegance and intensity) of the body movements by all the gymnasts					
VARIETY							
Formations		Lack of balance between amplitude Predominance of one type of design	Less than 6 formations (one time)				
• Exchanges		Lack of variety in the throws					
Collaborations			Prohibited elements with collaboration				
Organization of the collective work		For missing one or more types of collective work					
Directions and Travelling	Insufficient variety in the use of directions and travelling						
Apparatus Elements	Lack of variety in the planes, directions, types of Apparatus elements						

6. Technical Faults			
Penalties	0.10	0.30	0.50 or more
Body movements			
Generalities	Incomplete movement or lack of amplitude in the shape of jumps, balances and rotations Travelling without throw: adjusting the body position on the floor		
	Body segment incorrectly held during a movement (each time, up to a maximum of 1.00 point)		
Basic technique	Loss of balance: additional movement without travelling (each gymnast)	Loss of balance: additional movement with travelling (each gymnast)	Loss of balance with support on one or both hands or on the apparatus (each gymnast) Total loss of balance with fall – 0.70 (each gymnast)
Leaps/Jumps	 Heavy landing Incorrect landing: clearly arched back during the final phase of landing) 		
Balances	•Shape neither fixed nor held		
	•Shape neither fixed nor held		
Rotations	 Support on the heel during a part of the rotation when performed in "relevé" Hop(s) without travelling Travelling (sliding) during the rotation 	 Axis of the body not at the vertical and ending with one step Hop(s) with travelling 	
Pre-acrobatic Elements	Heavy landing Unauthorized technique pre-acrobatic/non-pre-acrobatic element		

Penalties	0.10	0.30	0.50 or more
Apparatus			
			Loss and retrieval after 1-2 steps
Collision and Loss of apparatus (for the loss of 2 clubs in succession: the judge will penalize one time based on the total number of steps taken to retrieve the farthest clubs) (each gymnast)	Collision between the gymnasts/apparatus (+ all the consequences)	Loss and retrieval without travelling	 Loss and retrieval after 3 or more steps: 0.70 Loss outside the floor area (regardless of distance): 0.70
			Loss of the apparatus which does not leave the floor area and use of the replacement apparatus: 0.70 Loss of the apparatus
			(no contact) at the end of the exercise: 0.70
Technique	Imprecise trajectory and catch in flight with 1 step (each gymnast)	Imprecise trajectory and catch in flight with 2 or more steps (including "chasse" steps in ED, R, Collaboration with rotation)	
	Incorrect catch with the help of one hand (Exception: catches outside the visual field for both hands for ball) or help of the body (each time). For Exchange, R and Collaboration only one penalty regardless of the number of gymnasts. Involuntary contact with the body	Static apparatus ** (each time, regardless the number of the gymnasts During the Collaboration visible immobility of one or several apparatus for more than 4 seconds (each time, regardless the number of the gymnasts)	
	Rope		
	Incorrect handling: amplitude, shape, work plane, or for the rope not held at both ends (each time, up to a maximum of 1.00 point)		
Basic technique	Loss of one end of the rope with a short stop in the exercise (each gymnast)		
Basic technique	Slightly feet caught in the rope (each gymnast)	Involuntary wrappings around the body or part of it with interruption of the exercise (each gymnast)	
	Knot in the rope (each gymnast)	Knot with interruption in the exercise (each gymnast)	

Penalties	0.10	0.30	0.50 or more
	Ноор		
	Incorrect handling: alteration		
	in the work plane,		
	vibrations, irregular rotation		
	on the vertical axis (each		
	time, up to a maximum of		
	1.00 point)		
	Catch after throw: contact	Catch after throw:	
	with the forearm	contact with the arm	
Basic technique	Involuntary, incomplete roll		
	over the body		
	Incorrect roll with bounce		
	Sliding on the arm during		
	rotations		
	Passing through the hoop:		
	feet caught in the hoop (each		
	gymnast)		
	Ball		
	Incorrect handling: ball held		
	against the forearm (each		
	time, up to a maximum of		
Basic technique	1.00 point)		
Dasic tecinique	Involuntary, incomplete roll		
	over the body		
	Incorrect roll with bounce		
	Clubs		
	Incorrect handling (irregular		
	movement, arms too far apart		
	during mills, interruption of the		
	movement during small		
	circles) each time, up to a		
	maximum of 1.00 point)		
Basic technique	Alteration of synchronization		
•	in the rotation of the 2 clubs		
	during throws and catches		
	Lack of precision in the work		
	planes of the clubs during		
	asymmetric movements		
	Ribbon	<u> </u>	
	Alteration of the pattern formed		
	by the ribbon (snakes, spirals		
	insufficiently tight, not the same		
	height, amplitude, etc.)		
	(each time, up to a maximum		
	of 1.00 point)		
	Incorrect handling: imprecise	Involuntary wrappings	
	passing/transmission, ribbon	around the body or part of	
	stick involuntarily held in the	it with interruption in the	
	middle, incorrect connection	exercise	
Basic technique	between the patterns, snap of	(each gymnast)	
	the ribbon (each time, up to a		
	maximum of 1.00 point)		
	Knot without interruption in the	Knot with interruption in	
	exercise (each gymnast)	the exercise	
		(each gymnast)	
	The end of the Ribbon stays on		
	the floor involuntarily during the		
	performance of pattern, throws,		
	échappés, etc.		
	1		

^{**} Static apparatus: See Individual Exercise page 22, # 3.5 and Group page 63, # 3.4.

ANNEX

- > Apparatus Program: Senior, Junior
- > Technical Program for Junior Individual Exercise
- > Technical Program for Junior Group Exercise

APPARATUS PROGRAM

SENIOR PROGRAM

1. AGE OF GYMNASTS

2017: 2001 and older2018: 2002 and older2019: 2003 and older2020: 2004 and older

2. Individual Gymnasts: 4 exercises

2017-2018	0	8	(P)
2019-2020	0		(P)
2021-2022	0	(2)	(P)
2023-2024	0	(2)	(P)

3. Groups: 2 exercises

2017-2018	5	3 2
2019-2020	5	3 2 pairs
2021-2022	5 pairs	3 2 2
2023-2024	5	3 2 pairs

JUNIOR PROGRAM

1. AGE OF GYMNASTS

: 2004 - 2003 - 2002 : 2005 - 2004 - 2003 : 2006 - 2005 - 2004 : 2007 - 2006 – 2005

2. Individual Gymnasts: 4 exercises

2017-2018		0		
2019-2020		0		3
2021-2022			(4)	6
2023-2024		0		

3. Groups: 2 exercises

2017-2018	5	5 pairs
2019-2020	5	5
2021-2022	5	5
2023-2024	5 pairs 😂	5

Technical Program for Junior Individual Exercises

1. The Individual Difficulty score is 8.00 point maximum.

2. Requirements for Difficulty:

Difficulty components connected with Apparatus Technical elements	Body Difficulty	Dance Steps Combination	Dynamic Elements with Rotation	Apparatus Difficulty
Symbol	BD Min. 3; Max.7	S Min. 2	R Min.1	AD No Min/Max
Body Difficulty Groups	Jump/Leaps- Min.1 Balances-Min.1 Rotations-Min.1			

- 3. The Technical Committee does not recommend BD on the knee for Junior gymnasts
- 4. All general norms for Senior Individual Difficulty are also valid for Junior individual.
- 5. The non-dominant hand must be used to perform a Fundamental Apparatus Technical element during 2 **BD** (Ball and Ribbon).
- 6. **Difficulty score (D):** The **D**-Judges evaluate the Difficulties, applies the partial score and deducts possible penalties, respectively:

6.1. Penalties by D-judges (D1 and D2)

Difficulty	Minimum/Maximum	Penalty 0.30
Body Difficulties, in their	Minimum 3	Less than 1 Difficulties of each Body Group
performance order	Maximum 7	(^, T,d): penalty for each missing Difficulty
		Less than 3 BD performed or more than 7 BD
		performed
		For more than 7 BD value more than 0.10
		Less than 2 BD with handling using the non-
		dominant hand
If the BD is repeated or the A	pparatus Technical elem	ent is performed identically during BD, the
Difficulty repeated is not valid	l (no penalty).	
Fundamental Apparatus	Minimum 1 from each	For each missing element
Technical elements	group	
"Slow turn" balance	Max 1	More than 1
Dance Steps Combinations	Minimum 2	Less than 2

6.2. Penalties by D-judges (D3 and D4)

Difficulty	Minimum/Maximum	Penalty 0.30
Dynamic Elements with	Minimum 1	Missing minimum 1
Rotation		

Technical Program for Junior Group

1. The Group difficulty score is 8.00 points maximum

2. Requirements for Junior Group Difficulty:

Difficulty components connected with Apparatus Technical elements	Difficulty without Exchanges: Body Difficulty	Difficulty with Exchange: Exchange Difficulty	Dance Steps Combination	Dynamic Element with Rotation	Collaboration
Symbols	BD Min. 3	ED Min. 3	S Min.2	R Max.1	C Min. 4
			IVIII1.Z	IVIAX. I	IVIII. 4
	Max 7 (1 by choice)				
Body Difficulty	Jump/Leaps-Min.1				
Groups	Balances- Min.1				
'	Rotations- Min.1				

- 3. The Technical Committee does not recommend **BD** on the knee for Junior gymnasts.
- 4. All general norms for Senior Group difficulty are also valid for Junior Group exercise (except for Junior Individual #5).
- 5. **Difficulty score (D):** The **D**-Judges evaluate the Difficulties, apply the partial score and deduct possible penalties, respectively:

5.1. Penalties by D-judges (D1 and D2)

Difficulty	Minimum/Maximum	Penalty 0.30
Body Difficulties, in their performance order	Minimum 3	Less than 1 Difficulties of each Body Group (\(\simeq \), \(\dots \)): penalty for each missing Difficulty Less than 3 BD performed
Exchange Difficulties, in their performance order	Minimum 3	Less than 3 Exchange Difficulties performed
Dance Steps Combinations	Minimum 2	Less than 2

5.2. Penalties by D-judges (D3 and D4)

Difficulty	Minimum/Maximum	Penalty 0.30
Dynamic Elements with	Maximum 1	More than 1
Rotation		
Collaborations	Minimum 4	Missing minimum 4

6. Individual and Group Execution: All general norms for Execution for Senior individual and Senior Group exercise are also valid for Junior individual and Junior Group exercise.